

Project Name:
Fixture Type:
Date:

3" LED DOWNLIGHTS

9.6W-11W, 2700K-5000K & Sunset, 850 lm-1000 lm

THE CEDAR™ SYSTEM

The perfect lighting solution for high-end residential and light commercial projects.



FEATURES

- IC Rated for direct contact with insulation.
- · Assembled in the USA
- Accommodates ceilings up to 1½"
- Optional 90 minutes, 120/277 VAC, 60Hz, Emergency Backup.
- Life span of 50,000 hours L70.
- Note Gen 2 and Gen 1 are not cross compatible.

SET UP

- 1. Select a Housing.
- 2. Select a Light Engine.



SPECIFICATIONS

Wattage	9.6-11W
Lumens	850lm - 1000lm
Voltage	120V or 120/277V
Color Temp.	2700K, 3000K, 3500K, 4000K, 5000K, Sunset
CRI	93+
Wet Location	Fixed trims
Dimming	Triac/ELV or 0-10V/Triac/ELV
Beam Angle	15° 24° 38° 60°
Finishes	White

Bronze Black

Haze/ White

Black/White

Chrome/White

1. Specify housing part number

3" CEDAR™ LED IC AIRTIGHT HOUSINGS

IC HOUSINGS Example: E3LC08ICA2

ITEM		HOUSING		LUMENS		DIMMING
E3						
E3	LC [♦]	New Construction	08	850 lm	ICA2	120V Triac/ELV (5%)
	LRC	Remodel	10	1000 lm ¹	ICAD2	120V/277V 0-10V/Triac/ELV (11%)
	FH	2-Hour Fire Rated			ICASD	120V/277V 0-10V/Triac/ELV, Sunset (1%)
			¹ For Dou	uble Wall Housing Only		

^{→ =} ELCO's Choice

NON-IC HOUSINGS

ITEM		HOUSING		LUMENS		DIMMING
E3						
E3	LC [♦]	New Construction	08	850 lm	2	120V Triac/ELV (5%)
	LRC	Remodel	10	1000 lm ¹	D2	120V/277V 0-10V/Triac/ELV (1%)
					SD	120V/277V 0-10V/Triac/ELV, Sunset (1%)
			¹ For Dou	ıble Wall Housing Only		

^{→ =} ELCO's Choice

2. Specify light engine part number

CEDAR™ LIGHT ENGINES

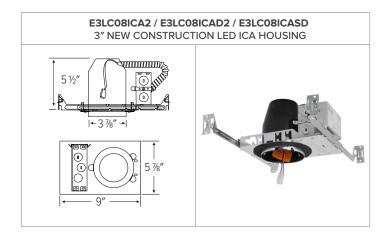
LIGHT ENGINES Example: E310C0827W2-F

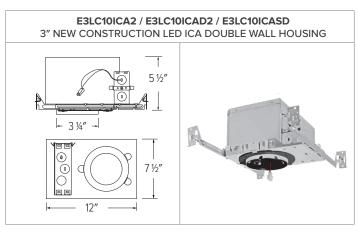
ITEM		STYLE	Ll	JMEN	COL	OR TEMP		FINISH	GEN	ERATION	BEAM A	NGLE
E3												
E3	10C	Round Reflector ¹	08	850 lm	27	2700K	w	White	2	Gen 2	(Blank)	60°
	14C	Round Baffle ¹	10	1000 lm	30	3000K	В	Black/White	1	Gen 1⁵	-F	38°
	15C	Square Pinhole ¹			35	3500K	BZ	Bronze			-N	24°
	20C	Square Reflector ¹			40	4000K	Н	Haze ³			-S	15°
	29C	Round Pinhole ¹			50	5000K	ВВ	Black				
					SD	Sunset ²	С	Chrome⁴				
	¹ V	Vet Location Listed			technolog transitions	et, dim to warm gy, automatically s from 3000K to when dimmed	(1	lector Option Only OC & 20C) able for Baffle option (14C)		or Sunset ng Only (SD)		

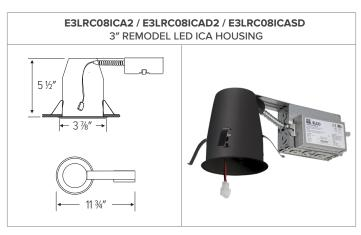
^{→ =} ELCO's Choice

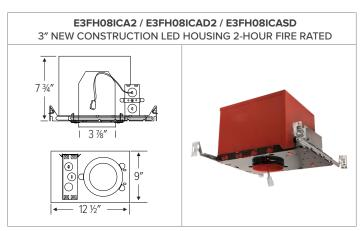
PRODUCT DIMENSIONS

3" CEDAR™ LED IC AIRTIGHT HOUSINGS



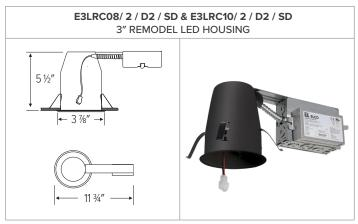






3" CEDAR™ LED NON-IC AIRTIGHT HOUSINGS




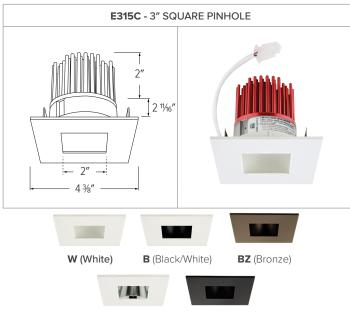


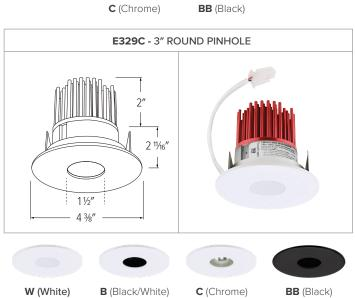
PRODUCT DIMENSIONS

CEDAR™ LIGHT ENGINES











EMERGENCY BATTERY BACKUPS

KEM-LD1 / KEM-LD2 EMERGENCY BATTERY BACKUP (SINGLE WHIP)	KEM-LD3 / KEM-LD4 EMERGENCY BATTERY BACKUP (DOUBLE WHIP)
And the state of t	
KEM-LD1	KEM-LD3
(8W, Up to 750 Im Emergency Output) KEM-L 2	(8W, Up to 750 Im Emergency Output) KEM-LD4
(12W, Up to 1100 Im Emergency Output)	(12W, Up to 1100 Im Emergency Output)
Emergency battery backup. 90 minutes of emergency light. 20V/277V AC, 60Hz.	Emergency battery backup. 90 minutes of emergency light. 20V/277V AC, 60Hz.

FIRE RATED PRODUCTS

FIREENCL / FIREENCL-S 1-HOUR FIRE ENCLOSURE FOR RECESSED FIXTURES	FIRETAPE MICA ADHESIVE FIRE TAPE FOR FIRE ENCLOSURE	FIRECVR 2-HOUR FIRE COVER FOR RECESSED FIXTURES
Standard - 9" H x 20 %" L x 14 %" W Shallow (-S) - 7 1/4" H x 16" L x 14 %" W	³¼″ W x 16′ L	9 ¾" H x 17″ O.D. x 13″ I.D.
Provides fire barrier around recessed lights. ETL approved 1-hour fire rating. Meets UL 263, ASTM E119 Specifications. To be used with Mica Tape to seal the power feeding point. (FIRETAPE sold separately)	Fire proof mica adhesive tape helps seal the power feeding point on Fire Enclosure. Offers outstanding high temperature and flame resistance, and provides excellent electrical insulation.	Made of heat activated intumescent material. UL approved for most ceiling types: sheetrock drywall, gypsum & acoustical tiles. UL Rated enclosure stops flame spread and heat transmission for up to 2 hours.

TECHNICAL DETAILS

Optics: Frosted polycarbonate module lens diffuses light evenly throughout while reducing glare with LED technology, for 60° beam angle. PC lens is used for 15°, 24°, & 38° beam angles.

Construction (Housing): Single wall IC rated for direct contact with insulation. For use in IC and non-IC conditions. Up to 850 lumens (E3LC08 & E3LRC08). Double wall IC rated for direct contact with insulation. For use in IC and Non-IC conditions. Up to 1000 lumens (E3LC10). Up to 1250 lumens (E3FH08) Housing adjusts in frame to accommodate up to $1\frac{1}{2}$ " ceiling thickness. Airtight housing with gasket to restrict airflow in accordance with ASTM E-283 air-tight requirements.

Trim Construction: Reflector is two piece trim for maximum color versatility. Design allows for minimal glare and a strong glare cut-off. Trim is constructed of metal and powder coated for lasting durability.

Installation (Housing): E3LC & E3LRC are designed for ceiling plenums where 2x6 joists or taller are used. E3FH08 is designed for ceiling plenums where 2x8 joists or taller are used. High strength hanger bars can easily be nailed to joists. Suitable for T-grid and drop ceiling applications. See installation sheet for detailed information. Emergency Battery Back-up Option requires access from above for double wall housings.

Installation (Light Engine): Must be installed on a Cedar™ System housing with compatible lumen rating.

Junction Box: Positioned to accommodate straight conduit runs. Two 3/4" knockouts, Seven 1/2" trade size conduit knockouts, One 3/4" knockout. Four Pry-out knockout slots for easy romex installation.

Hanger Bars: Pre Installed hanger bars with True Nail easy installation in regular lumber, engineered lumber, and Laminated Beams. Integral T-bar slots for easy installation in T-Bars. Spans up 24" and can be repositioned 90°. Score lines allow for tool-free hanger bar size reduction. Integral leveling flange allows for single-person installation while easily aligning the housings with the joists.

LED Technology: Extremely accurate Color Rendering Index of 93+. Efficacy of 97 lumens per watt. Lumen Maintenance of 50,000 hours L70 Life based on LM80 standardized test results. Superior Thermal Management by utilizing ELCO Red heat sink. Instant On to Full Brightness technology. No LED pixilation.

Sunset: Sunset color temperature is our dim-to-warm LED technology that allows the color temperature to become warmer as the product is dimmed. Our SUNSET items start at 3000K and go as low as 1800K when dimmed. For Sunset dim technology be sure to order an item with "Sunset" in the Color Temperature (CCT) attribute.

Electrical: Driver is rated for 120V and 277V input (120/277V). High Efficiency driver with a power factor > 0.95.

Emergency Battery Pack: Optional 90 minute battery pack available with test indicator switch. Note that double wall housings require Access From Above Ceiling for Battery Maintenance.

Dimmability: 3 in 1 dimming: Triac, ELV and 0-10V dimming in one driver. Dims down to 1%. For a full list of dimmers refer to the Dimmer Compatibility List.

Listings: cUL Listed for Damp Location and for Wet Location with select trims. cUL Listed for Direct Contact with Insulation and Combustible Material. cUL Listed for Feed Through.

Warranty: ELCO Products are built to last with a 5-year Limited warranty.

DIMMER COMPATIBILITY CHART

FOR REFERENCE ONLY

Testing conducted by ELCO Lighting is not a substitute for and does not imply certification by an independent laboratory or any other standards certification. Refer to manufacturer specifications for more detailed information on product certifications and standards. Consult the dimmer manufacturer prior to installation to ensure compatibility.

MANUFACTURER	PRODUCT	PART NUMBER	DIMMED LIGHT OUTPUT RANGE
120V - Triac/ELV Typ	e Dimmers for E3LC08ICA2, E3LC10ICA2, E3LRC08ICA2, E3FH08ICA2, E3L	.C082, E3LC102, E3L	RC082, E3LRC102
Cooper	Decorator Dimmer, 120V 60Hz, 300W for LED and CFL, 600W for Incandescent, Single Pole, 3-Way, Polycarbonated Housing	DLC03P	10% - 100%
		1A1505 / 1C1605	10% - 100%
Leviton	120V AC 60Hz, 600W for LED and CFL, 600W for Incandescent, Single Pole, 3-Way, Polycarbonated Housing	6631 / 6633	5% - 100%
	Skylark Model, 120V AC 60Hz, 600W Incandescent/Halogen Load Type, Single Pole, 3-Way, Commercial/Residential, Indoor Application	CT-603PG / CT-600PR	10% - 100%
	Diva Model, 120V 60Hz, 600W ncandescent/Halogen Load Type, Single Pole, 3-Way, Residential Grade Application	DV-600PR / DV603PG	10% - 100%
Lutron	Diva Model, 120V AC 60Hz, 600W Incandescent/Halogen Load Type, Single Pole, 3-Way, Commercial/Residential	DVW-603PGH / DVCL-153P	10% - 100%
	Maestro Model, 120V AC 60Hz, 150W for LED and CFL, 600W for Incandescent/Halogen Load Rating, Single Pole, 3-Way, Multi-Location Operation, Commercial/Residential, Indoor Application	MACL-153M / TGCL-153P	10% - 100%
	Skylark Model, 120V AC 60Hz, 300W Incandescent/Halogen Load Type, Single Pole, 3-Way, Commercial/Residential	S-600PR / S-2-LH	5% - 100%
	ers - 120V Only for E3LC08ICAD2, E3LC10ICAD2, E3LRC08ICAD2, E3FH08ICAI	D2, E3LC08D2, E3LC1	0D2, E3LRC08D2,
E3LRC10D2	420V/AC4F0WIFD/0FI COOWI	DDD 661	40/ 4000/
	120V AC, 150W LED/CFL or 600W Incandescent/Halogen, Single Pole, 3-Way	RRD-6CL	1% - 100%
	120V AC 60Hz, 150W LED/CFL/Incandescent/Halogen, Single Pole, 3-Way,	DVCL-153P	1% - 100%
	120V 60Hz, 150W LED/CFL or 600W Incandescent/Halogen, Single Pole, 3-Way	TGCL-153P	1% - 100%
	120V AC 60Hz, 300W Electronic Low Voltage, 3-Way, Commercial/Residential Application	DVELV-303P	1% - 100%
	120V, 600W Incandescent/Halogen, Single Pole, Residential Indoor Application	TG-600P	1% - 100%
	120V, 1000W Incandescent or 600W Magnetic Low Voltage, Single Pole, 3-Way	CT103P	1% - 100%
	120V AC 60Hz, 600W Electronic Low Voltage, Single Pole/Multi-Location,	MAELV600	1% - 100%
	120V AC 60Hz, 500W Electronic Low Voltage, Single Pole/Multi-Location,	FAELV500	1% - 100%
Lutron	120V AC 60Hz, 600W Incandescent/Halogen, Single Pole, Slide-to-Off Dimmer	S-600P	1% - 100%
	120V AC 60Hz, 150W LED/CFL or 600W Incandescent/Halogen, Single Pole, 3-Way	SCL-153P	1% - 100%
	Caséta® Wireless Dimmer	PD-6WCL	1% - 100%
	120V AC 60Hz, Low Voltage Load Type, 150W Single Pole	DVLV-600P	5% - 100%
	120V AC, 60Hz, 600W Incandescent/Halogen, Single Pole, 3-Way, Residential and Commercial Application	DV-603P	1% - 100%
	120V AC, 50/60Hz, 150W LED/CFL, 600W Incandescent/Halogen, Single Pole, 3-Way, Indoor Application	MA-PRO	1% - 100%
	120V AC 60Hz, 150W LED/CFL or 600W Incandescent/Halogen, Single Pole, 3-Way,	MACL-153M	1% - 100%
	120V AC 60Hz, 300W Electronic Low Voltage, 400 Volt Amp, Single Pole, 3-Way	IPE04	1% - 100%
	120V AC 60Hz, 300W CFL or 600W Incandescent, 400 Volt Amp, Single Pole, 3-Way	6673-10W	1% - 100%
Leviton	120V AC, 600W Incandescent with LED Locator, Single Pole, 3-Way	VP106	1% - 100%
	120V AC 60Hz, 500W Incandescent with LED Level Indicator, Single Pole, 3-Way	6161	1% - 100%
	120V AC, 150W LED/CFL or 600W Incandescent, Single Pole, 3-Way	6674	1% - 100%

DIMMER COMPATIBILITY CHART

FOR REFERENCE ONLY

Testing conducted by ELCO Lighting is not a substitute for and does not imply certification by an independent laboratory or any other standards certification. Refer to manufacturer specifications for more detailed information on product certifications and standards. Consult the dimmer manufacturer prior to installation to ensure compatibility.

MANUFACTURER	PRODUCT	PART NUMBER	DIMMED LIGHT OUTPUT RANGE
riac/ELV Type Dimm 3LRC10D2	ers - 120V Only for E3LC08ICAD2, E3LC10ICAD2, E3LRC08ICAD2, E3FH08ICAD	02, E3LC08D2, E3LC1	0D2, E3LRC08D2,
Eaton	120V AC, 300W LED/CFL or 600W Incandescent/MLV/Halogen, Single Pole, 3-Way	TAL06P1-C1	1% - 100%
	120V AC 60Hz, 300W LED/CFL or 600W Incandescent/Halogen, Single Pole, 3-Way	SLC03P / DAL06P	1% - 100%
Cooper	120V AC 60Hz, 300W LED/CFL or 600W Incandescent, Single Pole, 3-Way, Residential	DLC03P	1% - 100%
	120V AC 60Hz, 600W Incandescent/Halogen, Single Pole, 3-Way	RI061-VW-K2	1% - 100%
	120V AC 60Hz, 300W LED/CFL/ Incandescent/Halogen, Single Pole, 3-Way	AAL06A-C2	1% - 100%
Lightolier	120V, 260W Incandescent/Halogen, Single Pole, 3-Way	ZP260QEW	1% - 100%
-10V Type Dimmer 3LRC10D2	rs - 120/277V for E3LC08ICAD2, E3LC10ICAD2, E3LRC08ICAD2, E3FH08ICAD	2, E3LC08D2, E3LC10	DD2, E3LRC08D2,
	120/277V AC, 0-10V LED/CFL Ballast, Single Pole, 3-Way	NFTV	1% - 100%
Lutron	120/277V AC, 0-10V, Single Pole, 3-Way, Commercial and Residential, Indoor Application	DVSTV	1% - 100%
	120/277V AC 50/60Hz, 0-10V LED/CFL Ballast, Single Pole, 3-Way, Indoor Application	DVTV	1% - 100%
Leviton	120/277V AC 60Hz, 0-10V LED/CFL Ballast, Single Pole, 3-Way	IP710-DL	1% - 100%

^{*}NOTE: Refer to dimmer manufacturer's documentation for installation instructions and circuit details

Disclaimer: Minimum and maximum loads for LEDs and CFLs are given in number of lamps and may vary depending on the lamp being used. Testing conducted by ELCO Lighting is not a substitute for and does not imply certification by an independent laboratory or any other standards certification. Refer to manufacturer specifications for more detailed information on product certifications and standards.

Integrating our lighting with your Smart Home System is a breeze. Simply check your Smart Home system for compatible smart switches and cross refrence that with our Dimming Compatibility Chart.

Once the switches are integrated with your Smart Home system your lights will be ready to go.









