

Project name:	
Fixture type:	
Date:	

Unique™ 4" Round Adjustable Baffle for Koto™ Module



One Piece die-cast trims with Twist-&-Lock system for easy installation

Features

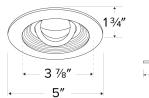
- Convenient Twist-&-Lock design for ease of installation.
- Diecast construction for lasting quality.
- 5" O.D. 3 7/8" I.D. 1 3/4" H
- 35° tilt (for EL485ICA), 25° tilt (for EL490 Series).

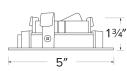
Technical Details

Construction: Diecast aluminum with a powder coated finish.

Installation: Twist-lock design allows for easy mounting onto the Koto™ LED Module. Clips securely mount trim into the housing and keeps ring flush with ceiling.

Lamp: Koto™ LED Module.





Specifications

Damp Location cUL Listed

Dimensions:

Options



All White

Product Numbers

Item	Finish
ELK4713W	All White

Product Number Builder Example: ELK4713W

Unique™ 4" Round Baffle

Finish

ELK4713

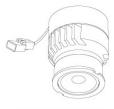
W All White

Compatible Products



For use with 4" Koto™ Twist-On Trims

Koto™ LED Module



Koto[™] LED Module ELK07, ELK09, & ELK11

PRODUCT NUMBER BUILDER Koto[™] LED Lumens Color Beam Angle Module Temperature ELK 750 lm 27 2700K (blank) 38° lens (Standard) 950 lm 3000K 18° lens 09 30 1150 lm 35 3500K 25° lens 40 4000K 60° lens 18° - 50° Adjustable SD Sunset Dimming (ELK07 Only)

(For ELK09 & ELK11)



12V AC Retrofit Koto™ LED Module For retrofitting 4" Bi-Pin

12V AC GU5.3 Housings

Product Number

ELK0827-12 800 lm, 2700K, 12V AC **ELK0830-12** 800 lm, 3000K, 12V AC **ELK08SD-12** 800 lm, Sunset, 12V AC

ACCESSORIES





L50W

L50B

White

Black

18° Lens EP731C EP732C EP733C 25° Lens 38° Lens 60° Lens EP734C *EP732C, EP733C, EP734C

Included with standard module



L45 White Hex Louver Louver 146 Blue Lens Linear Lens L47 Spread Louver L53 Pink Shifter L49 Frosted Lens

Color Shifter

*Standard module includes 38° installed with 25° & 60° field changeable lenses.

4" Koto™ Dedicated LED ICA Housings

Koto™ LED Module

with 5-CCT Switch

825 lm, 5-CCT, 120V

1000 lm, 5-CCT, 120V



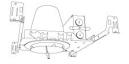
Product Number

ELK08CT5

ELK10CT5

4" ICA Maximum Adjustability Housing **New Construction**

CAT NO.	SPECIFICATIONS
EL485ICA	Maximum Adjustability



4" ICA Housing **New Construction**

CAT NO.	SPECIFICATIONS
EL490ICA	14W, 120/277V
FI 490ICA-FM5	Emergency Batter

Back-up (90 minutes)



4" R-60 Spray Foam Insulation Housing **New Construction**

CAT NO.	SPECIFICATIONS
EL490AJICA	Maximum Adjustability, For use in R60 or Chicago plenum



4" ICA Housing Remodel

CAT NO.	SPECIFICATIONS
EL490RICA	14W, 120V



2-Hour Fire Rated 4" ICA Housing **New Construction**

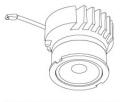
CAT NO.	SPECIFICATIONS
EL 48ELCA	7 1/2" Height Sound Pated

Compatible Products



For use with 4" Koto™ Twist-On Trims

Koto™Architectural LED Light Engine



Koto™ LED Light Engine ELK19 - ELK21

		PRODUC	T NUN	IBER BUILD	ER	
Koto [™] LED Light Engine	Lumens		Color Temperature		Beam Angle	
ELK						
	19	750 - 850 lm	27D	2700K	(blank)	38° lens (Standard)
	21	1100 - 1500 lm	30D	3000K	-S	18° lens
			35D	3500K	-N	25° lens
			40D	4000K	-W	60° lens
			SD	Sunset Dimming (ELK19 Only)	-FC	18° - 50° Adjustable (ELK21 Only)

*Standard module includes 38° installed with 25° & 60° field changeable lenses

ACCESSORIES



EP731C 18° Lens EP732C 25° Lens EP733C 38° Lens 60° Lens EP734C *EP732C, EP733C, EP734C

L50W

L50B

White

Black

Louver



Secondary Optics L45 White Hex Louver Linear Lens Blue Lens L47 Spread Louver L53 Pink Shifter

Frosted Lens Color Shifter

4" Koto™ Architectural Recessed Housings




4" Maximum Adjustability ICA Housing Use with ELK21 Series Module Not for use with ELK19 Series Module **New Construction**

CAT NO.	SPECIFICATIONS
E4LK47ICA	1350 lm, 15.7W, 120V, Triac/ELV
E4LK48ICAD	1350 lm, 15.7W, 120/277V, 0-10V/Triac/ELV
E4LK78ICA	1500 lm, 18.9W, 120V, Triac/ELV
E4LK79ICAD	1500 lm, 18.9W, 120/277V, 0-10V/Triac/ELV



4" Shallow Maximum Adjustability ICA Housing 1000 lm (14.7W) w/ELK19 Series Module 1200 lm (14.7W) w/ELK21 Series Module **New Construction**

CAT NO.	SPECIFICATIONS
E4LK98ICA	120V, Triac/ELV
E4LK99ICAD	120/277V, 0-10V/Triac/ELV



4" Standard ICA Housing 800 lm (11.8W) w/ELK19 Series Module 1000 lm (11.8W) w/ELK21 Series Module **New Construction**

CAT NO.	SPECIFICATIONS
E4LK87ICA	120V, Triac/ELV
E4LK87ICA-EM1	Emergency Battery Back-Up
E4LK88ICAD	120/277V, 0-10V/Triac/ELV
E4LK88ICAD-EM1	Emergency Battery Back-Up



4" Standard ICA Housing 800 lm (11.8W) w/ELK19 Series Module 1000 lm (11.8W) w/ELK21 Series Module Remodel

CAT NO.	SPECIFICATIONS
E4LK87RICA	120V, Triac/ELV
E4LK88RICAD	120/277V, 0-10V/Triac/ELV



2-Hour Fire Rated 4" ICA Housing 750 lm (11.8W) w/ELK19 Series Module 950 lm (11.8W) w/ELK21 Series Module **New Construction**

CAT NO.	SPECIFICATIONS
ELK93FICA	120V, Triac/ELV
FLK94FICAD	120/277V 0-10V/Triac/FLV