

Project name:

Fixture type:

Date:

Pex[™] 4" Square Adjustable **Pinhole with Frosted Lens**

Pex™ Precision die-cast adjustable trims with twist-on system for easy Koto™ Module installation



Options

Item

Features

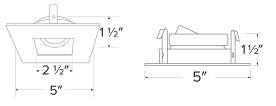
- 35° tilt (for EL485ICA), 25° tilt (for EL490 Series)
- 30° tilt with E4LK Series (Architectural Koto[™] Module & • Housings)
- 5″ Sq.
- Convenient twist-on design for easy installation •
- Wet Location Rated •
- Lamp: Koto™ LED Module

Technical Details

Construction: Diecast aluminum with a powder coated finish.

Installation: Twist-on design allows for easy mounting onto the Koto[™] LED Module.

Lamp: Koto[™] LED Module.



All White **Black Reflector** All Black with White Trim All Bronze Haze/White Trim Product Number Finish ELK4212B Black with White Trim

Dimensions:

Product Number Builder Example: ELK4212W

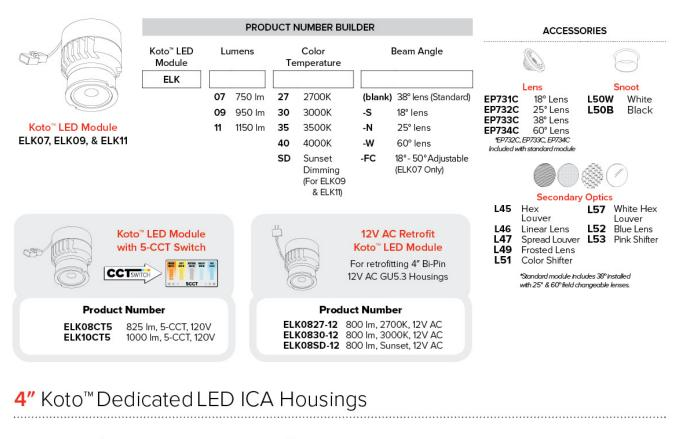
Pex [™] 4 ["] Square Adj. Pinhole with Frosted Lens		Finish
ELK4212		
	w	All White
	В	Black with White Trim
	BB	All Black
	ΒZ	All Bronze
	н	Haze with White Trim

Compatible Products



For use with 4" Koto[™] Twist-On Trims

Koto[™] LED Module





4" ICA Maximum Adjustability Housing New Construction

CAT NO.	SPECIFICATIONS
EL485ICA	Maximum Adjustability



	Remodel
CAT NO.	SPECIFICATIONS

EL490RICA 14W, 120V



4" ICA Housing New Construction

CAT NO.	SPECIFICATIONS
EL490ICA	14W, 120/277V
EL490ICA-EM5	Emergency Battery Back-up (90 minutes)



2-Hour Fire Rated 4" ICA Housing New Construction

CAT NO.	SPECIFICATIONS
EL48FICA	7 1⁄2″ Height, Sound Rated



4" R-60 Spray Foam Insulation Housing New Construction

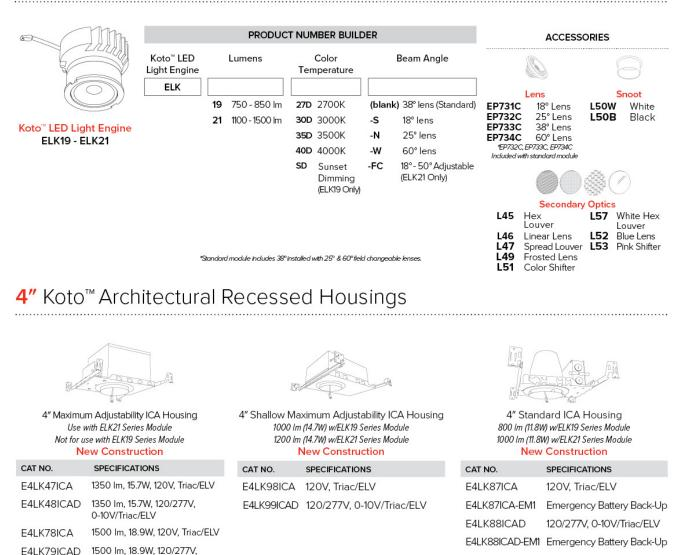
CAT NO.	SPECIFICATIONS
EL490AJICA	Maximum Adjustability, For use in R60 or Chicago plenum applications

Compatible Products



For use with 4" Koto" Twist-On Trims

Koto[™] Architectural LED Light Engine





0-10V/Triac/ELV

4" Standard ICA Housing 800 lm (11.8W) w/ELK19 Series Module 1000 lm (11.8W) w/ELK21 Series Module Remodel

SPECIFICATIONS
120V, Triac/ELV
120/277V, 0-10V/Triac/ELV



2-Hour Fire Rated 4" ICA Housing 750 lm (11.8W) w/ELK19 Series Module 950 lm (11.8W) w/ELK21 Series Module New Construction

CAT NO.	SPECIFICATIONS
ELK93FICA	120V, Triac/ELV
ELK94FICAD	120/277V, 0-10V/Triac/ELV


2042 E. Vernon Ave., Vernon, CA 90058 • Tel (323) 231-2600 Fax (323) 231-3200 • elcolighting.com
© ELCO Lighting 2024. All rights reserved • Rev. 08 Oct 2024 • ELCO Lighting reserves the right to make specification and design changes without notice.

Compatible Products



For use with 4" Koto[™] Twist-On Trims

Koto[™]24V DC LED Light Engine



*Standard module includes 38° installed with 25° & 60° field changeable lenses.

	ACCESS	ORIES	
		(3
1	ens	s	inoot
EP732C EP733C EP734C "EP732C, E	18° Lens 25° Lens 38° Lens 60° Lens 5733C, EP734C instandard module	L50W L50B	
	Secondary		
	lex ouver		Vhite Hex .ouver
L46 L	inear Lens	L52 E	lue Lens

Spread Louver L53 Pink Shifter

4" Koto[™] Dedicated LED ICA Housings (24V DC Input)



24V DC 4" ICA Maximum Adjustability Housing New Construction

SPECIFICATIONS

CAT NO.

52

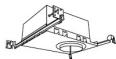
24V DC Koto[™] LED Light Engine

E24V485ICA Maximum Adjustability *Requires 24V DC Transformer

24V DC 4" ICA Housing New Construction

CAT NO. SPECIFICATIONS

E24V490ICA *Requires 24V DC Transformer



Frosted Lens

Color Shifter

147

L49

L51

24V DC 4" R-60 Spray Foam Insulation New Construction Housing

CAT NO.	SPECIFICATIONS
E24V490AJICA	Maximum Adjustability, For use in R60 or Chicago plenum applications
*Requires 2	24V DC Transformer



24V DC 4" ICA Housing Remodel

CAT NO. SPECIFICATIONS E24V490RICA "Requires 24V DC Transformer

24V DC 2-Hour Fire Rated 4" ICA Housing New Construction

CAT NO.	SPECIFICATIONS
E24V48FICA	7 ½" Height
Sound Rated *Requires 24V DC Transformer	



ising 2