

Project name:

Fixture type:

Date:

Pex[™] 4" Square Adjustable Pinhole with Frosted Lens

Pex™ Precision die-cast adjustable trims with twist-on system for easy Koto™ Module installation



Features

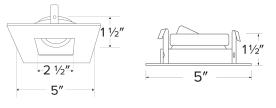
- 35° tilt (for EL485ICA), 25° tilt (for EL490 Series)
- 30° tilt with E4LK Series (Architectural Koto[™] Module & Housings)
- 5″ Sq.
- Convenient twist-on design for easy installation
- Wet Location Rated
- Lamp: Koto[™] LED Module

Technical Details

Construction: Diecast aluminum with a powder coated finish.

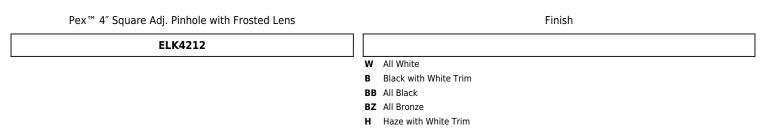
Installation: Twist-on design allows for easy mounting onto the Koto™ LED Module.

Lamp: Koto[™] LED Module.



Dimensions:

Product Number Builder Example: ELK4212W





Product Numbers

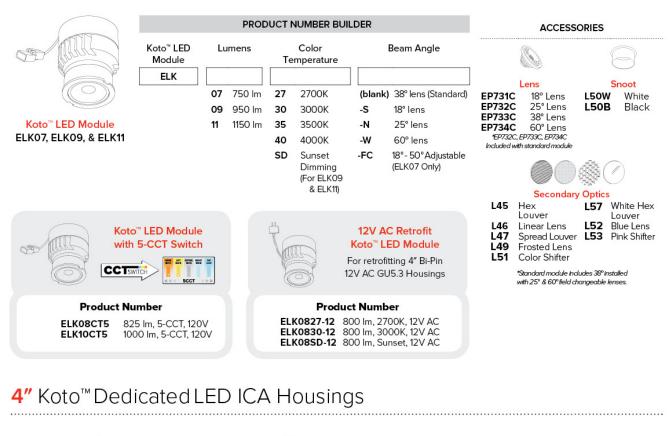
Item	Finish
ELK4212W	All White
ELK4212B	Black with White Trim
ELK4212BB	All Black
ELK4212BZ	All Bronze
ELK4212H	Haze with White Trim

Compatible Products



For use with 4" Koto[™] Twist-On Trims

Koto[™] LED Module





4" ICA Maximum Adjustability Housing New Construction

CAT NO.	SPECIFICATIONS
EL485ICA	Maximum Adjustability



	Remodel
CAT NO.	SPECIFICATIONS

EL490RICA 14W, 120V



4" ICA Housing New Construction

CAT NO.	SPECIFICATIONS
EL490ICA	14W, 120/277V
EL490ICA-EM5	Emergency Battery Back-up (90 minutes)



2-Hour Fire Rated 4" ICA Housing New Construction

CAT NO.	SPECIFICATIONS
EL48FICA	7 ½" Height, Sound Rated



4" R-60 Spray Foam Insulation Housing New Construction

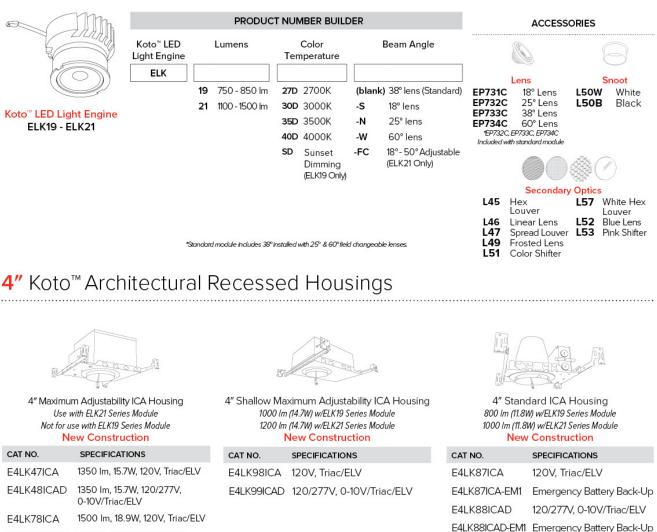
CAT NO.	SPECIFICATIONS
EL490AJICA	Maximum Adjustability, For use in R60 or Chicago plenum applications

Compatible Products



For use with 4" Koto[™] Twist-On Trims

Koto[™] Architectural LED Light Engine



E4LK79ICAD

1500 lm, 18.9W, 120/277V, 0-10V/Triac/ELV

AT NO.	SPECIFICATIONS
4LK87ICA	120V, Triac/ELV
4LK87ICA-EM1	Emergency Battery Back-Up
4LK88ICAD	120/277V, 0-10V/Triac/ELV
4LK88ICAD-EM1	Emergency Battery Back-Up



4" Standard ICA Housing 800 lm (11.8W) w/ELK19 Series Module 1000 lm (11.8W) w/ELK21 Series Module Remodel

SPECIFICATIONS
120V, Triac/ELV
120/277V, 0-10V/Triac/ELV



2-Hour Fire Rated 4" ICA Housing 750 lm (11.8W) w/ELK19 Series Module 950 lm (11.8W) w/ELK21 Series Module **New Construction**

CAT NO.	SPECIFICATIONS
ELK93FICA	120V, Triac/ELV
ELK94FICAD	120/277V, 0-10V/Triac/ELV


2042 E. Vernon Ave., Vernon, CA 90058 • Tel (323) 231-2600 Fax (323) 231-3200 • elcolighting.com © ELCO Lighting 2025. All rights reserved • Rev. 08 Oct 2024 • ELCO Lighting reserves the right to make specification and design changes without notice.

Compatible Products



For use with 4" Koto[™] Twist-On Trims

Koto[™]24V DC LED Light Engine



*Standard module includes 38° installed with 25° & 60° field changeable lenses.

	ACCESSORIES		
		(3
1	ens	Snoot	
EP732C EP733C EP734C *EP732C, E	18° Lens 25° Lens 38° Lens 60° Lens 7733C, EP734C astandard module	L50W L50B	
			$\overline{\mathcal{O}}$
	Secondary		
	lex .ouver		Vhite Hex .ouver
L46 L	inear Lens.	L52 E	Blue Lens

Spread Louver L53 Pink Shifter

4" Koto[™] Dedicated LED ICA Housings (24V DC Input)



24V DC 4" ICA Maximum Adjustability Housing New Construction

SPECIFICATIONS

CAT NO.

52

24V DC Koto[™] LED Light Engine

E24V485ICA Maximum Adjustability *Requires 24V DC Transformer



24V DC 4" ICA Housing New Construction

CAT NO. SPECIFICATIONS

E24V490ICA *Requires 24V DC Transformer



Frosted Lens

Color Shifter

147

L49

L51

24V DC 4" R-60 Spray Foam Insulation New Construction Housing

CAT NO.	SPECIFICATIONS
E24V490AJICA	Maximum Adjustability, For use in R60 or Chicago plenum applications
*Requires 2	24V DC Transformer



24V DC 4" ICA Housing Remodel

CAT NO. SPECIFICATIONS E24V490RICA "Requires 24V DC Transformer



24V DC 2-Hour Fire Rated 4" ICA Housing New Construction

CAT NO.	SPECIFICATIONS	
E24V48FICA	7 ½″ Height	
	Sound Rated	
*Requires 24V DC Transformer		