

Project name:

Fixture type:

Date:

## Pex<sup>™</sup> 3" Square Adjustable Reflector

Pex<sup>™</sup> precision die-cast adjustable trims with twist-&-lock system for easy Koto<sup>™</sup> Module installation



#### Features

- 3" Square Adjustable Reflector.
- 358° Rotation.
- 30° tilt (for EL386ICA), 15° tilt (for EL390 Series).
- 30° tilt with E3LK Series (Architectural Koto<sup>™</sup> Module & Housings)
- Convenient twist-lock design for easy installation.
- Damp Location Rated.
- Lamp: Koto<sup>™</sup> LED Module.
- 4 3/8" Sq.

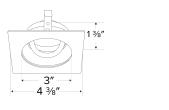
Dimensions:

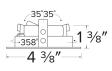
### **Technical Details**


**Construction:** Diecast aluminum with a powder coated finish.

Installation: Twist-lock design allows for easy mounting onto the Koto<sup>™</sup> LED Module.

Lamp: Koto<sup>™</sup> LED Module only.








### **Product Number**

 Item
 Finish

 ELK3329B
 Black with White Trim

### Product Number Builder Example: ELK3329W

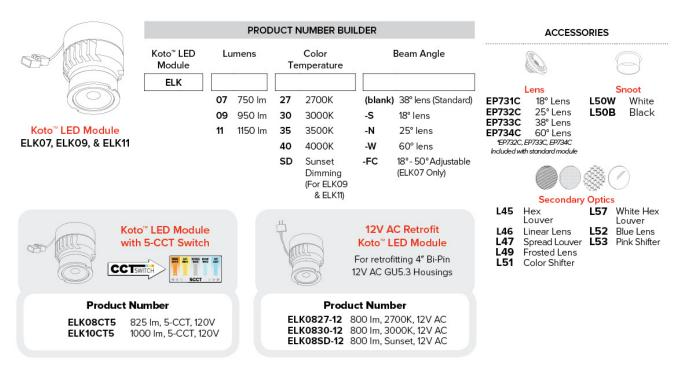


# **Compatible** Products



For use with 3" Koto™ Twist-On Trims

### Koto<sup>™</sup> LED Module



## 3" Koto™ Dedicated LED ICA Housings

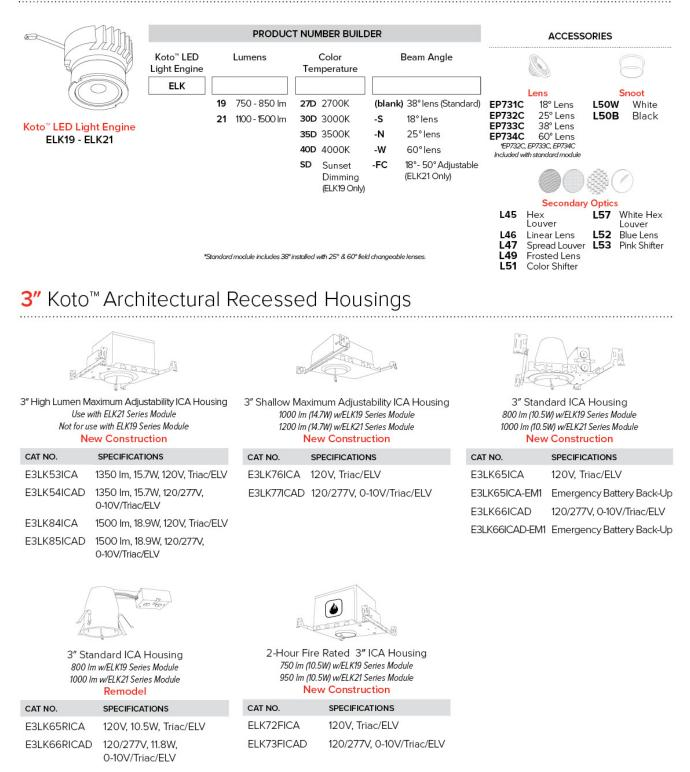


# **Compatible** Products



For use with 3" Koto™ Twist-On Trims

## Koto<sup>™</sup> Architectural LED Light Engine



# **Compatible** Products

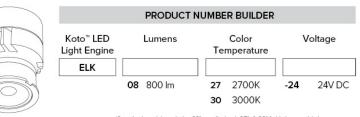


For use with 3" Koto™ Twist-On Trims

0

24V DC Koto<sup>™</sup> LED Light Engine

## Koto<sup>™</sup>24V DC LED Light Engine



\*Standard module includes 38° installed with 25° & 60° field changeable lenses.

ACCESSORIES						
		0				
EP7320 EP7330 EP7340 *EP732	Lens 18° Lens 25° Lens 38° Lens 60° Lens C, EP733C, EP734C with standard module	L50V L50I				
		() 	Z			
Secondary Optics						
L45	Hex Louver	L57	White Hex Louver			
L46 L47 L49	Linear Lens Spread Louver Frosted Lens	L52 L53				

3" Koto™ Dedicated LED ICA Housings (24V DC Input)



24V DC 2-Hour Fire Rated 3" ICA Housing New Construction

CAT NO.

E24V39FICA 7 1/2" Height - Sound Rated \*Requires 24V DC Transformer

SPECIFICATIONS



New Construction

CAT NO. SPECIFICATIONS E24V390ICA

\*Requires 24V DC Transformer



L51

Color Shifter

.....

24V DC 3" ICA Maximum Adjustability Housing New Construction

CAT NO.	SPECIFICATIONS
E24V386ICA	Maximum Adjustability
*Requ	iires 24V DC Transformer



24V DC 3" ICA Housing Remodel

CAT NO.	SPECIFICATIONS	
E24V390RICA	4	
*De	acuires 24V DC Transformer	