

Project name:

Fixture type:

Date:

Mini LED Step Light with Scoop

ELCO's Ibis Collection consists of diecast wet location mini LED Step Lights which are offered in 2W, 3000K or 4000K, 120V or 12V AC/DC in round or rectangle with an Angled Louver, Open Frame Lens or Scoop Faceplate in a sharp White, Black, Nickel or Copper powder coated finish.

*

Features

- Single Piece Diecast aluminum faceplate.
- Powder Coated Faceplate.
- Vertical Mounting.
- Integrated LED board and driver.
- Diffused lens behind faceplate.
- Wet Location listed for indoor or outdoor use.
- Mounts in a standard single gang box.
- Life span of 50,000 hours L70.
 Input Volt: 12V or 120V. (12V units work with 12V AC or
- 12V DC supply)
- Rated: IP67.

Technical Details

Optics: Frosted lens diffuses light and illuminates walkway.

Construction: Diecast Faceplate with smooth powder coat finish. LED board and driver integrated in housing. Security screws for mounting faceplate to box included.

Installation: Easily installs into a standard single gang switch box.

Electrical:

- Ambient operating temperature -23°F (-5°C) to 113°F (45°C).
- 120V ELST98: Driver input of 120V 50/60Hz connects directly to line voltage power.
- 12V ELST94: Input of 12V requires an external transformer. (12V units work with 12V AC or 12V DC supply)

LED Technology:

- 90+ CRI for extremely accurate color rendering.
- Lumen Maintenance of 50,000 hours L70 Life.
- LED Array.

Listings: cETLus listed for Wet Location.

Specifications

| Wattage | 2W |
|--------------|--------|
| Voltage | 120V |
| Color Temp. | 3000K |
| Lamp Type | LED |
| CRI | 90+ |
| Wet Location | Listed |

Options





White

Nicke

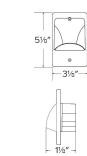




Bronze

Black

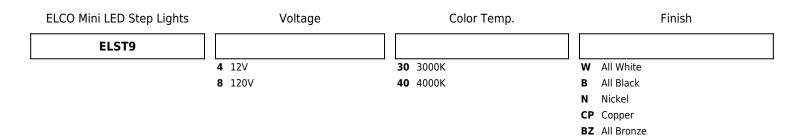
Dimensions



Product Number

| Item | Lamp type | сст | Watts | Voltage | Finish |
|-----------|-----------|-------|-------|---------|--------|
| ELST9830N | LED | 3000K | 2W | 120V | Nickel |

Product Number Builder Example: ELST9430B

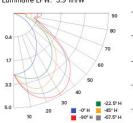


Photometric Report

Mini LED Step Light with Scoop

PHOTOMETRIC REPORT

Product #: ELST9840 Wattage / Lumens: 2.1W / 8.3 Im Luminaire LPW: 3.9 Im/W



CANDLE POWER SUMMARY

0°

Degress Vertical

ILLUMINANCE AT A DISTANCE

| Distance to Target Plane | Center Beam Footcandles | Beam Diameter |
|--------------------------|-------------------------|---------------|
| 4' | 0.17 | 6.0' |
| 6' | 0.08 | 9.0′ |
| 8′ | 0.04 | 12′ |
| 10′ | 0.03 | 15.1′ |

ZONAL LUMEN SUMMARY

| Lumens | %Luminaire |
|--------|-------------------|
| 2.1 | 24.8 |
| 3.3 | 40.1 |
| 5.9 | 70.9 |
| 7.9 | 95 |
| | 2.1 3.3 5.9 |