

Project name:

Fixture type:

Date:

Flexa[™] 6" Adjustable Round Baffle Trim for Koto[™] Module Mix and match any ring finish with any reflector finish

Installation: Twist-on design allows for easy mounting onto the Koto™ LED Module. Clips securely mount trim

• 2 Piece Flexa[™] trims for maximum design flexibility. • Convenient twist-lock design for ease of installation.

Construction: Precisely spun aluminum baffle with a powder-coated finish.

Compatible Module: Koto[™] LED Modules (ELK07, ELK09, ELK19, ELK21 Series

Diecast construction for lasting quality.

into the housing and keeps ring flush with ceiling.

Features

O.D.: 7 3/8".

Technical Details

٠



Options







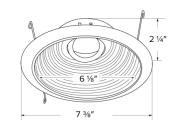
All White

All Black Black w/White Ring

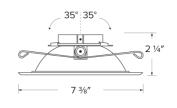


All Bronze

Dimensions



Side View



2042 E. Vernon Ave., Vernon, CA 90058 • Tel (323) 231-2600 Fax (323) 231-3200 • elcolighting.com © ELCO Lighting 2025. All rights reserved • Rev. 27 Sep 2023 • ELCO Lighting reserves the right to make specification and design changes without notice.


Product Number

| Item | |
|------|--|
| | |

ELK693BZBZ

Finish All Bronze

Product Number Builder Example: ELK693WW

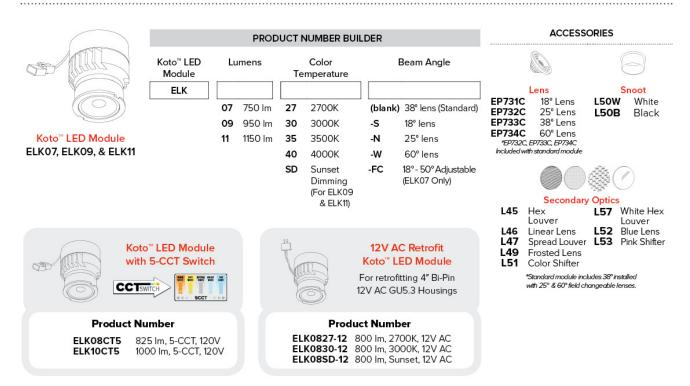


Compatible Products

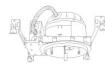


For use with 6" Koto™ Twist-On Trims

Koto[™] LED Module



6" Koto™ Dedicated LED ICA Housings



6" Standard ICA Housing New Construction

| CAT NO. | SPECIFICATIONS | |
|----------|----------------------|--|
| EL770ICA | 7" Height | |
| EL760ICA | 5 ½″ Height, Shallow | |



6" Standard Remodel ICA Housing Remodel

| CAT NO. | SPECIFICATIONS |
|-----------|----------------------|
| EL770RICA | 7 ½″ Height |
| EL760RICA | 5 ½″ Height, Shallow |



6" 2-Hour Fire Rated ICA Housing New Construction

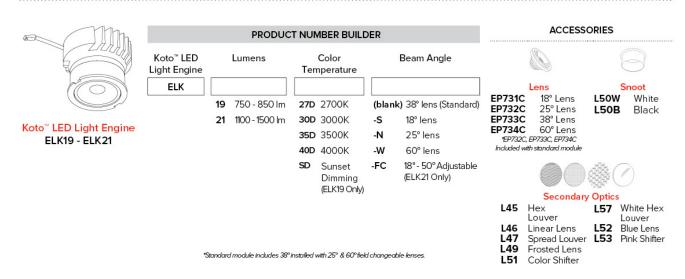
| CAT NO. | SPECIFICATIONS |
|-----------|--|
| EL76FICA | 7 ¾" Height - Sound Rated |
| EL75FICAS | 6 ³ / ₁₆ " Height, Shallow |

Compatible Products



For use with 6" Koto™ Twist-On Trims

Koto[™] Architectural LED Light Engine



6" Koto™ Dedicated LED ICA Housings



6" Koto[™] Maximum Adjustability ICA Housing 850 lm (14.7W) w/ELK19 Series Module 1100 lm (14.7W) w/ELK21 Series Module New Construction

| CAT NO. | SPECIFICATIONS |
|------------|---|
| E6LK37ICA | 7 ½" Height, Triac/ELV, 120V |
| E6LK38ICAD | 7 ½″ Height, 0-10V/Triac/ELV, 120/277V |



6" Maximum Adjustability High Lumen ICA Housing Use with ELK21 Series Module Not for use with ELK19 Series Module Double Wall

| CAT NO. | SPECIFICATIONS |
|------------|--|
| E6LK43ICA | 7 ¼" Height, 120V, Triac/ELV, 1250 Im |
| E6LK44ICAD | 7 ¼″ Height, 120/277V, 0-10V/Triac/ELV, 1250 Im |
| E6LK56ICA | 7 ¼" Height, 120V, Triac/ELV, 1500 Im |
| E6LK57ICAD | 7 ¼″ Height, 120/277V, 0-10V/Triac/ELV, 1500 lm |

Compatible Products

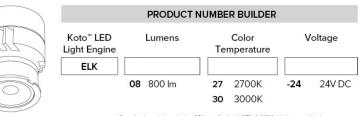


For use with 6" Koto™ Twist-On Trims

52

24V DC Koto[™] LED **Light Engine**

Koto[™]24V DC LED Light Engine



*Standard module includes 38° installed with 25° & 60° field changeable lenses.

| | ACCESSORIES | | | | |
|--------------------------------------|--|--------------|---------------------------|--|--|
| | | (| 3 | | |
| EP7320 EP7330 EP7340 *EP732 | Lens 18° Lens 25° Lens 38° Lens 60° Lens <i>C, EP733C, EP734C</i> with standard module | L50W L50B | White Black | | |
| | | | \bigcirc | | |
| | Secondary | Optics | | | |
| L45 | Hex Louver | | White Hex ouver | | |
| L46 L47 L49 | Linear Lens Spread Louver Frosted Lens | L52 E | Blue Lens Pink Shifter | | |

6" Koto™ Dedicated LED ICA Housings (24V DC Input)



24V DC 2-Hour Fire Rated 6" ICA Housing **New Construction**

| | CAT NO. | SPECIFICATIONS | CAT NO. | SPECIFICATIONS | CAT NO. | SPECIFICATIONS |
|--|-------------------------|-----------------------------------|---|--|--------------------------|-------------------------------------|
| | E24V76FICA *Requires | 7 ¾" Height 24V DC Transformer | E24V770ICA E24V770ICA-EM5 *Requires 2 | 7 ½" Height Battery Backup, 24W MAX. 4V DC Transformer | E24V770RICA *Requires | 7 ½" Height s 24V DC Transformer |
| | R | | | |) | |
| | 24V DC 2-Hour S | Shallow Fire Rated 6" ICA | 24V DC 6" Sh | allow ICA Housing | 24V DC 6" 3 | Shallow ICA Housing |

24V DC 6" Standard ICA Housing

New Construction

2 **New Construction Housing**

| CAT NO. | SPECIFICATIONS |
|-------------|----------------------|
| E24V75FICAS | 6 ¾6″ Height |
| *Require | s 24V DC Transformer |

New Construction

| C | CAT NO. | SPECIFICATIONS | CAT NO. | SPE |
|---|------------|--------------------------|-------------|---------|
| E | E24V760ICA | 51⁄2″ Height | E24V760RICA | 51/2 |
| E | | Battery Backup, 24W MAX. | *Require | s 24V D |



L51 Color Shifter

24V DC 6" Standard ICA Housing Remodel

g Remodel

ECIFICATIONS 1/2" Height DC Transformer

2042 E. Vernon Ave., Vernon, CA 90058 • Tel (323) 231-2600 Fax (323) 231-3200 • elcolighting.com © ELCO Lighting 2025. All rights reserved • Rev. 27 Sep 2023 • ELCO Lighting reserves the right to make specification and design changes without notice.