

Project name:

Fixture type:

Date:

Flexa[™] 4" Adjustable Square Reflector Flexa[™] Precision die-cast adjustable trims with Twist-On system for easy Koto[™] Module installation Specifications Options Features • 4" Square Adjustable. Damp Location Listed 358° Rotation. • • 35° tilt (for EL485ICA), 25° tilt (for EL490 Series). Convenient Twist-On design for easy installation. Lamp: Koto[™] LED Module. . • Square trim recommended for New Construction Housings only All White All Black Black w/ White Trim **Technical Details** Construction: Diecast aluminum with a powder-coated finish. Installation: Twist-On design allows for easy mounting onto the Koto™ LED Module. Compatible Housing: Compatible with 4" IC and non-IC housings. Haze w/White Trim Lamp: Koto[™] LED Module. 10 Product Number 35 Item Finish ELK4759BB All Black 2 3/8" 4 3/4" Dimensions:

Product Number Builder Example: ELK4759W

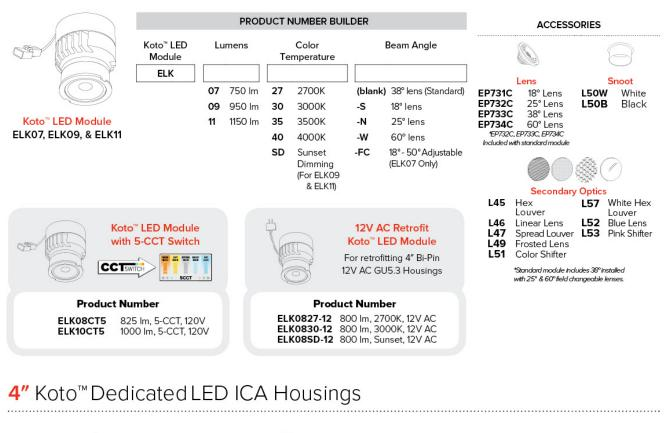
Flexa [™] 4″ Sq. Adjustable Reflector	Color Finish
ELK4759	
	W All White
	BB All Black
	B Black with White Trim
	H Haze with White Trim

Compatible Products



For use with 4" Koto[™] Twist-On Trims

Koto[™] LED Module





4" ICA Maximum Adjustability Housing New Construction

CAT NO.	SPECIFICATIONS
EL485ICA	Maximum Adjustability

1
4" ICA Housing

Remodel	
SPECIFICATIONS	

EL490RICA 14W, 120V

C



4" ICA Housing New Construction

CAT NO.	SPECIFICATIONS
EL490ICA	14W, 120/277V
EL490ICA-EM5	Emergency Battery Back-up (90 minutes)



2-Hour Fire Rated 4" ICA Housing New Construction

CAT NO.	SPECIFICATIONS
EL48FICA	7 1⁄2″ Height, Sound Rated



4" R-60 Spray Foam Insulation Housing New Construction

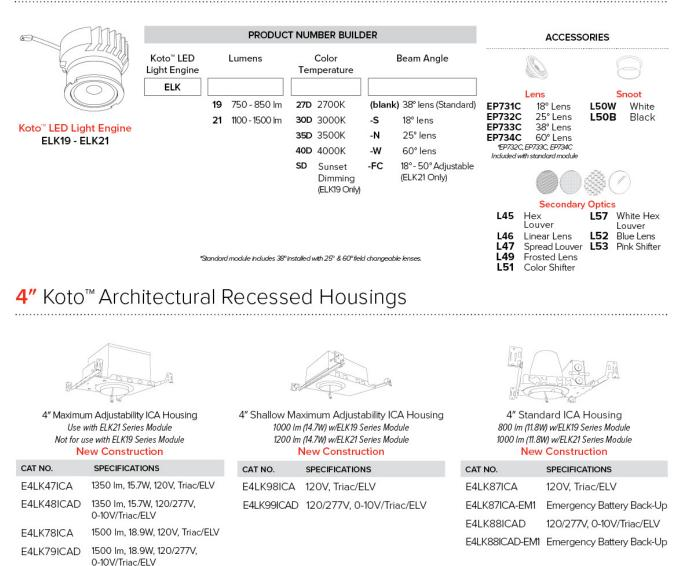
CAT NO.	SPECIFICATIONS
EL490AJICA	Maximum Adjustability, For use in R60 or Chicago plenum applications

Compatible Products



For use with 4" Koto" Twist-On Trims

Koto[™] Architectural LED Light Engine





4" Standard ICA Housing 800 lm (11.8W) w/ELK19 Series Module 1000 lm (11.8W) w/ELK21 Series Module Remodel

CAT NO.	SPECIFICATIONS
E4LK87RICA	120V, Triac/ELV
E4LK88RICAD	120/277V, 0-10V/Triac/ELV



2-Hour Fire Rated 4" ICA Housing 750 lm (11.8W) w/ELK19 Series Module 950 lm (11.8W) w/ELK21 Series Module New Construction


CAT NO.	SPECIFICATIONS
ELK93FICA	120V, Triac/ELV
ELK94FICAD	120/277V, 0-10V/Triac/ELV

Compatible Products



For use with 4" Koto[™] Twist-On Trims

Koto[™]24V DC LED Light Engine



*Standard module includes 38° installed with 25° & 60° field changeable lenses.

	ACCESS	ORIES	
		(3
1	ens	Snoot	
EP732C EP733C EP734C *EP732C, E	18° Lens 25° Lens 38° Lens 60° Lens 7733C, EP734C astandard module	L50W L50B	
			$\overline{\mathcal{O}}$
	Secondary		
	lex .ouver		Vhite Hex .ouver
L46 L	inear Lens.	L52 E	Blue Lens

Spread Louver L53 Pink Shifter

4" Koto™ Dedicated LED ICA Housings (24V DC Input)



24V DC 4" ICA Maximum Adjustability Housing New Construction

SPECIFICATIONS

CAT NO.

52

24V DC Koto[™] LED Light Engine

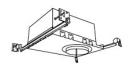
E24V485ICA Maximum Adjustability *Requires 24V DC Transformer



24V DC 4" ICA Housing New Construction

CAT NO. SPECIFICATIONS

E24V490ICA *Requires 24V DC Transformer



Frosted Lens

Color Shifter

147

L49

L51

24V DC 4" R-60 Spray Foam Insulation New Construction Housing

CAT NO.	SPECIFICATIONS
E24V490AJICA	Maximum Adjustability, For use in R60 or Chicago plenum applications
*Requires 2	24V DC Transformer



24V DC 4" ICA Housing Remodel

CAT NO. SPECIFICATIONS E24V490RICA "Requires 24V DC Transformer



24V DC 2-Hour Fire Rated 4" ICA Housing New Construction

CAT NO.	SPECIFICATIONS	
E24V48FICA	7 ½″ Height	
Sound Rated		
*Requires 24V DC Transformer		