

Project name:

Fixture type:

Date:

6" Pex[™] Square Adjustable Reflector for Koto Module

6" Pex[™] Square Adjustable Reflector Trim. One-piece diecast trims with twist-on system for easy tool-free installation. For use with Koto LED Module.



Features

- 6" Square Adjustable Reflector
- Convenient twist-lock design for ease of installation
- Lamp: Koto LED Module

Technical Details

Construction: Diecast aluminum with a powder coated finish.

Installation: Twist-lock design allows for easy mounting onto the Koto[™] LED Module. Torsion springs securely mount trim into the housing and keeps ring flush with ceiling.

Compatible Housing: Compatible with 6" Koto Housings.

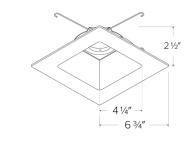
Lamp: Koto[™] LED Module



All White

All Black Haze w/White Trim

Dimensions



Product Number

Item	Description	Finish
ELK6829W	Square Adjustable Reflector	All White

Product Number Builder Example: ELK6829W

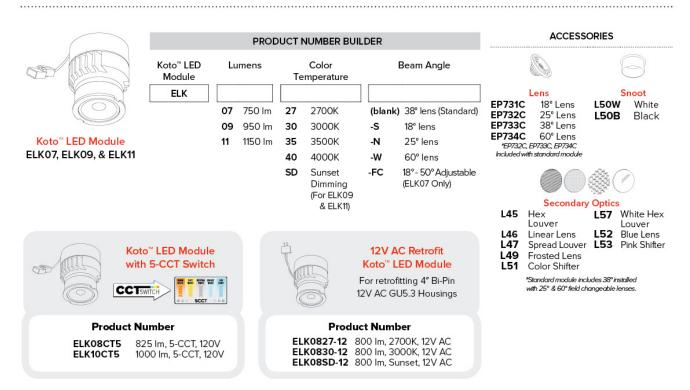
6" Pex™ Square Adj. Reflector Trim for Koto Module	Finish
ELK6829	
	W All White
	BB All Black
	H Haze with White Trim

Compatible Products



For use with 6" Koto™ Twist-On Trims

Koto[™] LED Module



6" Koto™ Dedicated LED ICA Housings



6" Standard ICA Housing New Construction

CAT NO.	SPECIFICATIONS
EL770ICA	7" Height
EL760ICA	5 ½″ Height, Shallow



6" Standard Remodel ICA Housing Remodel

CAT NO.	SPECIFICATIONS
EL770RICA	7 ½" Height
EL760RICA	5 ½″ Height, Shallow



6" 2-Hour Fire Rated ICA Housing New Construction

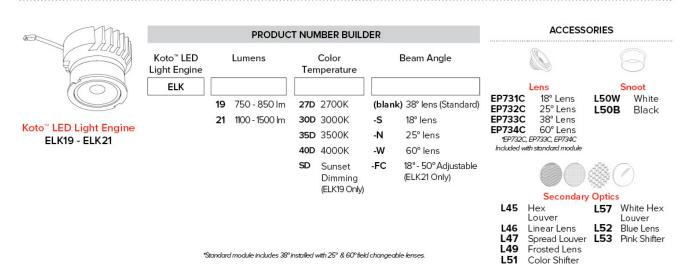
CAT NO.	SPECIFICATIONS
EL76FICA	7 ¾" Height - Sound Rated
EL75FICAS	6 ³ / ₁₆ ″ Height, Shallow

Compatible Products



For use with 6" Koto™ Twist-On Trims

Koto[™] Architectural LED Light Engine



6" Koto™ Dedicated LED ICA Housings



6" Koto™ Maximum Adjustability ICA Housing 850 Im (14.7W) w/ELK19 Series Module 1100 Im (14.7W) w/ELK21 Series Module New Construction

CAT NO.	SPECIFICATIONS
E6LK37ICA	7 ½" Height, Triac/ELV, 120V
E6LK38ICAD	7 ½″ Height, 0-10V/Triac/ELV, 120/277V



6" Maximum Adjustability High Lumen ICA Housing Use with ELK21 Series Module Not for use with ELK19 Series Module Double Wall

CAT NO.	SPECIFICATIONS
E6LK43ICA	7 ¼" Height, 120V, Triac/ELV, 1250 Im
E6LK44ICAD	7 ¼″ Height, 120/277V, 0-10V/Triac/ELV, 1250 Im
E6LK56ICA	7 ¼" Height, 120V, Triac/ELV, 1500 Im
E6LK57ICAD	7 ¼″ Height, 120/277V, 0-10V/Triac/ELV, 1500 lm

Compatible Products

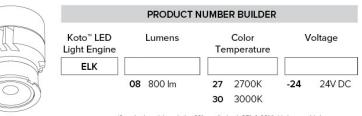


For use with 6" Koto™ Twist-On Trims

52

24V DC Koto[™] LED **Light Engine**

Koto[™]24V DC LED Light Engine



*Standard module includes 38° installed with 25° & 60° field changeable lenses.

ACCESSORIES				
			0	
Lens EP731C 18° Lens EP732C 25° Lens EP733C 38° Lens EP734C 60° Lens "EP734C, EP733C, EP734C Included with standard madule		L50W L50B		
			Ø	
Secondary Optics				
L45	Hex Louver		White Hex Louver	
L46 L47 L49	Linear Lens Spread Louver Frosted Lens		Blue Lens Pink Shifter	



24V DC 2-Hour Fire Rated 6" ICA Housing **New Construction**

CAT NO.	SPECIFICATIONS	CAT NO.	SPECIFICATIONS	CAT NO.	SPECIFICATIONS
E24V76FICA *Requires	7 ¾" Height 24V DC Transformer	E24V770ICA E24V770ICA-EM5 *Requires 2	7 ½" Height Battery Backup, 24W MAX. 4V DC Transformer	E24V770RICA *Requires	7 ½" Height 24V DC Transformer
R)	
24V DC 2-Hour S	Shallow Fire Rated 6" ICA	24V DC 6" Sh	allow ICA Housing	24V DC 6" 5	Shallow ICA Housing

24V DC 6" Standard ICA Housing

New Construction

2 **New Construction Housing**

CAT NO.	SPECIFICATIONS	
E24V75FICAS	6 ¾6″ Height	
*Requires 24V DC Transformer		

New Construction

CAT NO.	SPECIFICATIONS	CAT NO.	SPI
E24V760ICA	5 ½″ Height	E24V760RICA	51
E24V760ICA-EM5	Battery Backup, 24W MAX.	*Require	s 24V I
*Requires 2-	4V DC Transformer		



24V DC 6" Standard ICA Housing Remodel

g Remodel

CAT NO.	SPECIFICATIONS
24V760RICA	51⁄2″ Height
*Requires	24V DC Transformer

L51 Color Shifter

6" Koto™ Dedicated LED ICA Housings (24V DC Input)