

Project name:

Fixture type:

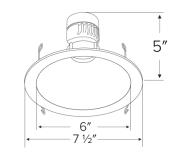
Date:

6" Pex[™] Round Reflector Trim for Koto Module

Pex™ 6" diecast Round Reflector Trim. One-piece trims with twist-on system for easy tool-free installation. For use with Koto LED Module.



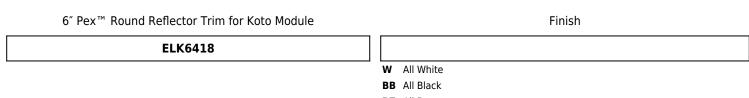
Features	Specifications	Options		
 6" Round Reflector Convenient twist-lock design for ease of installation. For Wet location Lamp: Koto LED Module. O.D.: 7 1/2". 	Wet Location Listed			
Technical Details		White	All Black	All Bronze
Construction: Diecast aluminum with a powder coated finish.				
Installation: Twist-lock design allows for easy mounting onto the securely mount trim into the housing and keeps ring flush with ceil				
Compatible Housing: Compatible with 6" Koto Housings.		Haze w/White Trim		
Lamp: Koto™ LED Module				
		Dimensions		
		Trim w/Modu	6″ 7 ½″	



Product Number

Item	Finish
ELK6418BZ	All Bronze

Product Number Builder Example: ELK6418W



BZ All Bronze

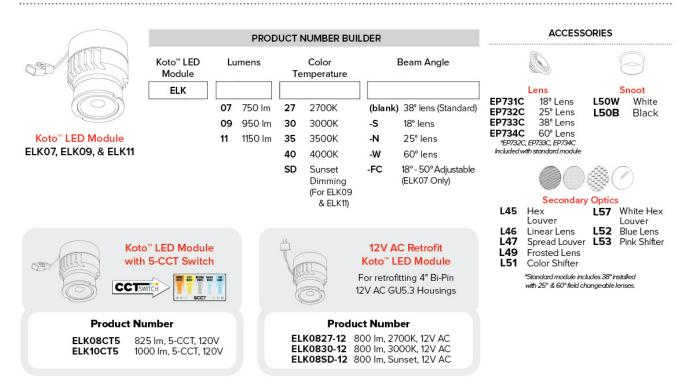
H Haze with White Trim

Compatible Products

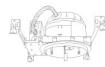


For use with 6" Koto™ Twist-On Trims

Koto[™] LED Module



6" Koto™ Dedicated LED ICA Housings



6" Standard ICA Housing New Construction

CAT NO.	SPECIFICATIONS
EL770ICA	7" Height
EL760ICA	5 ½″ Height, Shallow



6" Standard Remodel ICA Housing Remodel

CAT NO.	SPECIFICATIONS
EL770RICA	7 ½″ Height
EL760RICA	5 ½″ Height, Shallow



6" 2-Hour Fire Rated ICA Housing New Construction

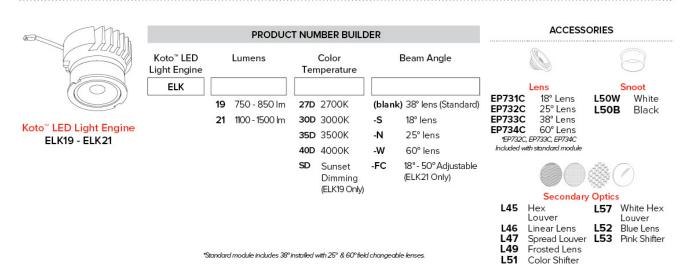
CAT NO.	SPECIFICATIONS
EL76FICA	7 ¾" Height - Sound Rated
EL75FICAS	6 ¾″ Height, Shallow

Compatible Products



For use with 6" Koto™ Twist-On Trims

Koto[™] Architectural LED Light Engine



6" Koto™ Dedicated LED ICA Housings



6" Koto[™] Maximum Adjustability ICA Housing 850 lm (14.7W) w/ELK19 Series Module 1100 lm (14.7W) w/ELK21 Series Module New Construction

CAT NO.	SPECIFICATIONS
E6LK37ICA	7 ½" Height, Triac/ELV, 120V
E6LK38ICAD	7 ½″ Height, 0-10V/Triac/ELV, 120/277V



6" Maximum Adjustability High Lumen ICA Housing Use with ELK21 Series Module Not for use with ELK19 Series Module Double Wall

CAT NO.	SPECIFICATIONS
E6LK43ICA	7 ¼" Height, 120V, Triac/ELV, 1250 Im
E6LK44ICAD	7 ¼″ Height, 120/277V, 0-10V/Triac/ELV, 1250 Im
E6LK56ICA	7 ¼" Height, 120V, Triac/ELV, 1500 Im
E6LK57ICAD	7 ¼″ Height, 120/277V, 0-10V/Triac/ELV, 1500 lm

Compatible Products

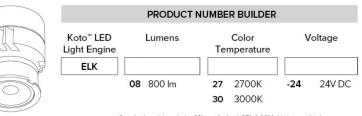


For use with 6" Koto™ Twist-On Trims

52

24V DC Koto[™] LED **Light Engine**

Koto[™]24V DC LED Light Engine



*Standard module includes 38° installed with 25° & 60° field changeable lenses.

ACCESSORIES				
		E	3	
Lens EP731C 18° Lens EP732C 25° Lens EP733C 38° Lens EP734C 60° Lens "EP734C EP733C, EP734C Included with standard module		Snoot L50W White L50B Black		
)	
Secondary Optics				
L45	Hex Louver		Vhite Hex ouver	
L46 L47 L49	Linear Lens Spread Louver Frosted Lens		lue Lens ink Shifter	

6" Koto™ Dedicated LED ICA Housings (24V DC Input)



24V DC 2-Hour Fire Rated 6" ICA Housing **New Construction**

	CAT NO.	SPECIFICATIONS	CAT NO.	SPECIFICATIONS	CAT NO.	SPECIFICATIONS
	E24V76FICA	7 ¾" Height	E24V770ICA	7 1⁄2" Height	E24V770RICA	7 ½" Height
*Requires 24V DC Transformer		E24V770ICA-EM5 Battery Backup, 24W MAX. *Requires 24V DC Transformer		*Requires 24V DC Transformer		
	R					
	24V DC 2-Hour S	hallow Fire Rated 6" ICA	24V DC 6" Sh	allow ICA Housing	24V DC 6" S	Shallow ICA Housing

24V DC 6" Standard ICA Housing

New Construction

2 **New Construction Housing**

CAT NO.	SPECIFICATIONS
E24V75FICAS	6 ¾6″ Height
*Require:	s 24V DC Transformer

New Construction

CAT NO.	SPECIFICATIONS	CAT NO.	
E24V760ICA	5 ½″ Height	E24V760RICA	
E24V760ICA-EM5	Battery Backup, 24W MAX.	*Requires 2	2
*Requires 2-	4V DC Transformer		



L51 Color Shifter

24V DC 6" Standard ICA Housing Remodel

g Remodel

CAT NO.	SPECIFICATIONS
E24V760RICA	5 ½" Height
*Requires	24V DC Transformer

2042 E. Vernon Ave., Vernon, CA 90058 • Tel (323) 231-2600 Fax (323) 231-3200 • elcolighting.com © ELCO Lighting 2025. All rights reserved • Rev. 09 Oct 2024 • ELCO Lighting reserves the right to make specification and design changes without notice.