

Project name:

Fixture type:

Date:

6" Pex[™] Round Adjustable Pinhole with Reflector Trim for Koto Module

Pex[™] 6[°] diecast Round Adjustable Pinhole Reflector Trim. One-piece trims with twist-on system for easy toolfree installation. For use with Koto LED Module.

Features

- 6" Round Reflector
- Convenient twist-ondesign for ease of installation
- 25° tilt
- Lamp: Koto LED Module
- O.D.: 8"
 Pinhole Diameter: 1 3/4"

Technical Details

Construction: Diecast aluminum with a powder coated finish.

Installation: Twist-on design allows for easy mounting onto the Koto™ LED Module. Torsion springs securely mount trim into the housing and keeps ring flush with ceiling.

Compatible Housing: Compatible with 6" Koto Housings.

Lamp: Koto[™] LED Module

Options Al White Black w/White Trim Haze w/White Trim Dimensions

Product Number

Item	Finish
ELK6427W	All White

8

Product Number Builder Example: ELK6427W

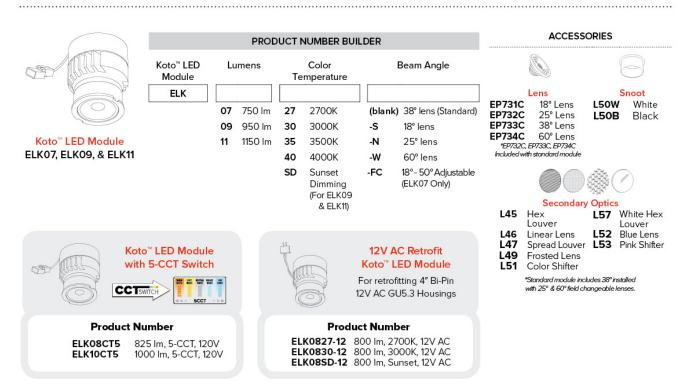
6″ Pex™ Round Reflector Trim for Koto Module	Finish
ELK6427	
	W All White
	B Black with White Trim
	H Haze with White Trim

Compatible Products

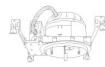


For use with 6" Koto™ Twist-On Trims

Koto[™] LED Module



6" Koto™ Dedicated LED ICA Housings



6" Standard ICA Housing New Construction

CAT NO.	SPECIFICATIONS
EL770ICA	7" Height
EL760ICA	5 ½″ Height, Shallow



6" Standard Remodel ICA Housing Remodel

CAT NO.	SPECIFICATIONS
EL770RICA	7 ½" Height
EL760RICA	5 ½″ Height, Shallow



6" 2-Hour Fire Rated ICA Housing New Construction

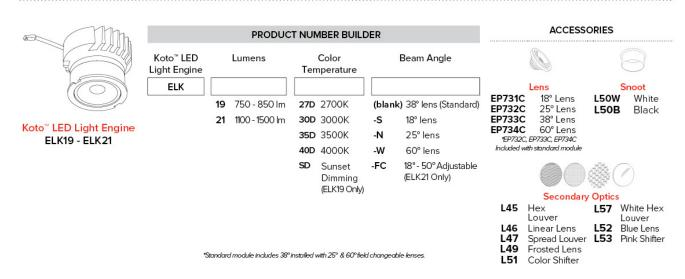
CAT NO.	SPECIFICATIONS
EL76FICA	7 ¾" Height - Sound Rated
EL75FICAS	6 ¾″ Height, Shallow

Compatible Products



For use with 6" Koto™ Twist-On Trims

Koto[™] Architectural LED Light Engine



6" Koto™ Dedicated LED ICA Housings



6" Koto™ Maximum Adjustability ICA Housing 850 Im (14.7W) w/ELK19 Series Module 1100 Im (14.7W) w/ELK21 Series Module New Construction

CAT NO.	SPECIFICATIONS	
E6LK37ICA	7 ½" Height, Triac/ELV, 120V	
E6LK38ICAD	7 ½″ Height, 0-10V/Triac/ELV, 120/277V	



6" Maximum Adjustability High Lumen ICA Housing Use with ELK21 Series Module Not for use with ELK19 Series Module Double Wall

CAT NO.	SPECIFICATIONS
E6LK43ICA	7 ¼" Height, 120V, Triac/ELV, 1250 Im
E6LK44ICAD	7 ¼″ Height, 120/277V, 0-10V/Triac/ELV, 1250 Im
E6LK56ICA	7 ¼" Height, 120V, Triac/ELV, 1500 Im
E6LK57ICAD	7 ¼″ Height, 120/277V, 0-10V/Triac/ELV, 1500 Im