

Project name:

Fixture type:

Date:

# **3" Square LED Reflector** Insert

ELCO Lighting's inserts are engineered with energy-efficient LED technology that produces even illumination with an incredible 93+ CRI. Designed to be used for New Construction, Remodel, and Retrofit applications, these inserts are rated for a life of 50,000 hours, and meet the Title 24 and Energy Star requirements. Suitable for IC and Non-IC housings manufactured by ELCO or others.



### Features

- Fits ELCO 3" Dedicated LED Recessed Housings for New Construction and Remodel.
- Soft white lens provides smooth lumen distribution and • eliminates LED pixelation.
- Deep set LED trim reduces glare while providing area illumination.
- Diecast construction provides lasting durability.
- Energy Star Certified .

**Technical Details** 

technology

- Title 24 JA8-2019 Compliant
- Life Span of 50,000 hours L70.

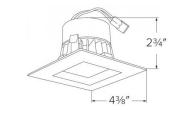
### Specifications

Wattage	9W
Lumens	640 lm
Voltage	120V
Color Temp.	2700K, 3000K, 3500K, 4000K, 5000K
Dimmable	Triac/ELV
Lamp Type	LED
Beam Angle	90°
CRI	93+
Wet Location	Listed

### Options



### Dimensions



### **Product Numbers**

Item	Lamp type	Lumens	сст	Watts	Voltage	Dimming	Beam Angle	Finish
EL332CT5W	LED	640 lm	2700K, 3000K, 3500K, 4000K, 5000K	9W	120V	Triac/ELV	90°	All White
EL332CT5BB	LED	640 lm	2700K, 3000K, 3500K, 4000K, 5000K	9W	120V	Triac/ELV	90°	All Black

### Superior Thermal Management by utilizing integral heat sink. Instant On to Full Brightness.

Extremely accurate color rendering with 93+ CRI.

dissipation. High quality powder coat finish preventing rust and paint cracking.

Installation: Quick connect for use with ELCO housings EL390ICA, EL390RICA, EL39FICA.

Electrical: Driver connects to 120V power supply. High Efficiency driver with a power factor > 0.9.

Lumen Maintaince of 50,000 hours L70 life based on LM80 standardized test results.

No LED pixelation. •

LED Technology:

Dimmability: Works with 120V Triac and ELV type dimmers . Dims down to 10%. For full list of dimmers refer to the Dimmer Compatibility List.

Optics: Frosted polycarbonate lens diffuses light evenly throughout while reducing glare with LED Array

Construction: For use in IC and non-IC housings. Diecast construction for lasting quality and greater heat

### Listings:

•

•

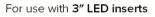
- cUL Listed for Wet Location
- RoHS Compliant
- ENERGY STAR® Certified
- Title 24 JA8-2019 Compliant

Warranty: ELCO Products are built to last with a 5-year Limited Warranty.

## Product Number Builder Example: EL332CT5W

ELCO 3" Square Reflector Insert	Color Temp.		Finish
EL332			
	CT5 2700K - 5000K	w	All White
		BB	All Black

# **Compatible** Products



# 3" Dedicated LED ICA Housings



3" ICA Maximum Adjustability Housing New Construction

CAT NO.	SPECIFICATIONS
EL386ICA	Maximum Adjustability



EL ELCO Lighting

3" ICA Housing New Construction

CAT NO.	SPECIFICATIONS
EL390ICA	
EL390ICA-7	277V
EL390ICA-EM5	Emergency Battery Back-up (90 minutes)



3" ICA Housing Remodel

SPECIFICATIONS

CAT NO. EL390RICA



2-Hour Fire Rated 3" ICA Housing New Construction

CAT NO.	SPECIFICATIONS
EL39FICA	7 ½" Height - Sound Rated
EL39FICA-7	277V

**Emergency Battery Backup** 

3" Accessories

CAT NO.	SPECIFICATIONS
KEM-LD5	8W, 120/277V

Fire Cover

SPECIFICATIONS

9 3/4" H x 17" O.D.

CAT NO.

FIRECVR



Fire Enclosure

 
 CAT NO.
 SPECIFICATIONS

 FIREENCL
 20 %" L x 14 %" W

 FIREENCL-S
 Shallow, 16" L x 14 %" W



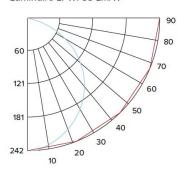
Mica Fire Tape

 CAT NO.
 SPECIFICATIONS

 FIRETAPE
 ¾″ W × 16′ L

### PHOTOMETRIC REPORT

Product #: EL33230 Wattage/Lumens: 8.8W/ 467 Lm Luminaire LPW: 53 Lm/W



CANDLE POWER SUMMARY		
Degrees Vertical	0°	
0	241	
5	239	
15	226	
25	200	
35	159	
45	109	
55	62	
65	28	
75	9	
85	0.54	
90	0	

### ILLUMINANCE AT A DISTANCE

Distance to Target Plane	Footcandles Beam Center	Beam Diameter	
4'	15.1	7.4'	
6'	6.69	11.1'	
8'	3.76	14.7'	
10'	2.41	18.4'	

### ZONAL LUMEN SUMMARY

Zone	Lumens	% Luminaire
0-30°	179.35	38.40
0-40°	281.26	60.20
0-60°	427.17	91.50
0-90°	466.93	100.00



# Dimmer Compatibility Chart 3" LED Light Engines

For EL311, EL312, EL313, EL331, and EL332 Series

### For Reference Only

Testing conducted by ELCO Lighting is not a substitute for and does not imply certification by an independent laboratory or any other standards certification. Refer to manufacturer specifications for more detailed information on product certifications and standards. Consult the dimmer manufacturer prior to installation to ensure compatibility.

Manufacturer	Product	Part Number	Dimmed Light Output Range
Lutron	Skylark Contour, 120V AC, 60Hz, 600W Incandescent/Halogen, Single Pole, 3-Way Indoor Application, Residential/Commercial Application	CT-603PG / CT-600PR	10% - 100%
	Diva, 120V AC, 60Hz, 600W Incandescent/Halogen, Single Pole, 3-Way, Residential/Commercial Application	DV-600PR / DV603PG	10% - 100%
	Diva, 120V, 60Hz, 150W LED/CFL, 600W Incandescent/Halogen, Single Pole, 3-Way	DVW-603PGH / DVCL-153P	10% - 100%
	Maestro, 120V, 50/60Hz, 150W LED/CFL, 600W Incandescent/Halogen, Single Pole, 3-Way	MACL-153M / TGCL-153P	10% - 100%
	Skylark, Single Pole 600W Incandescent/Halogen, Slide-to-Off Dimmer	S-600PR / S-2-LH	10% - 100%
Leviton		1A1505 / IC1605	10% - 100%
	SureSlide, 120V AC 60Hz, 600W for LED and CFL, 600W for Incandescent, Single Pole, 3-Way, Polycarbonated Housing	6631 / 6633	10% - 100%
Cooper	Decorator Dimmer, 120V 60Hz, 300W for LED and CFL, 600W for Incandescent, Single Pole, 3-Way, Polycarbonated Housing	DLC03P	10% - 100%

### \*NOTE: Refer to dimmer manufacturer's documentation for installation instructions and circuit details

Disclaimer: Minimum and maximum loads for LEDs and CFLs are given in number of lamps and may vary depending on the lamp being used. Testing conducted by ELCO Lighting is not a substitute for and does not imply certification by an independent laboratory or any other standards certification. Refer to manufacturer specifications for more detailed information on product certifications and standards.

Integrating our lighting with your Smart Home System is a breeze. Simply check your Smart Home system for compatible smart switches and cross refrence that with our Dimming Compatibility Chart. Once the switches are integrated with your Smart Home system your lights will be ready to go.

