

Project name:	
Fixture type:	
Date:	

## 2" Koto Sylo™ Wall Mount

Works with Koto™ Standard LED Module



#### **Features**

- Modern Die-Cast aluminum wall mount fixture
- Includes Standard 38º lens, with 25º and 60º lenses. Optional: 15º and 18º lenses available
- Fits 3 ½" and 4" Octagon and Round Junction boxes
- Sunset option dims from 3000K to 1800K
- Human Centric option dims from 4000K to 2200K
- Title 24 JA8-2022 Compliant
- Life span of 50,000 hours L70

#### **Specifications**

Voltage	120V
Color Temp.	Sunset/SunsetK
Dimmable	Triac/ELV
Lamp Type	LED
Beam Angle	38°
CRI	95
Wet Location	cUL Listed

#### **Technical Details**

Optics: Polycarbonate module lens diffuses light evenly throughout while reducing glare with LED technology.

**Construction**: Integrated driver and light engine with quick connect. Diecast aluminum body with heat fins allows for efficient cooling.

**Installation:** Twist-lock design for toolless trim installation, for use with Koto Sylo™ products only.

**Electrical:** Module connects to 120 power supply. High-efficiency driver with a power factor >0.9. Start time of less than 0.75 seconds.

**LED Technology:** Extremely accurate Color Rendering Index of 95+. Lumen Maintenance of 50,000 hours L70 Life based on LM80 standardized test results. Superior Thermal Management by utilizing integrated heat sink. Instant On to Full Brightness technology. No LED pixelation.

**Sunset:** Sunset color temperature is our dim-to-warm LED technology that allows the color temperature to become warmer as the product is dimmed. Our SUNSET items start at 3000K and go as low as 1800K when dimmed.

**Human Centric:** Human Centric color temperature is our dim-to-warm LED technology that allows the color temperature to become warmer as the product is dimmed. Our HUMAN CENTRIC items start at 4000K and go as low as 2200K when dimmed.

**Dimmability:** Works with 120V Triac and ELV type dimmers. Dims down to 10%. For full list of dimmers, refer to the Dimmer Compatibility List. Industry-leading dimming that dims smoothly with no hot spots or flickering.

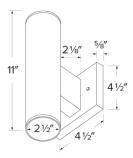
**Listings**: cUL Listed for Wet Locations. RoHS Compliant. Meets Energy Star & California Title 24 IA8-2022 standards.

Warranty: ELCO Products are built to last with a 5-year Limited Warranty.

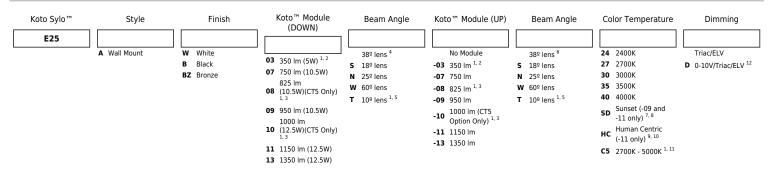
#### **Options**



#### **Dimensions**



#### Product Number Builder Example: E25AW0327



<sup>&</sup>lt;sup>1</sup> Available as 120V, Triac/ELV only

<sup>&</sup>lt;sup>2</sup> Available with 2700 and 3000 Color Temperature Only

<sup>&</sup>lt;sup>3</sup> Available with CT5 color temperature only

<sup>&</sup>lt;sup>4</sup> Includes 28° and 60° lens in the box

 $<sup>^{\</sup>rm 5}$  Available with 350 and 750 lumen, 2700K and 3000K options only

 $<sup>^{\</sup>rm 6}$  Includes 25° and 60° lens in the box

 $<sup>^{7}</sup>$  Available with -09 and -11 lumen outputs only

 $<sup>^{\</sup>rm 8}$  Sunset, Dim to Warm technology, automatically transitions from 3000K to 1800K when dimmed

<sup>&</sup>lt;sup>9</sup> Available with 1150 lumen (-11) outputs only

 $<sup>^{10}</sup>$  Human Centric, Dim to Warm technology, automatically transitions from 4000K to 2200K when dimmed

 $<sup>^{\</sup>rm 11}$  Available with -08 and -10 lumen outputs only

<sup>&</sup>lt;sup>12</sup> Only available for 950 lumens

# **Compatible** Products



For use with Dedicated Koto Sylo™ Fixtures

## Junction Boxes for Koto Sylo™ Ceiling Mount Fixtures



Junction Box with Hanger Bars

New Construction

CAT NO.	SPECIFICATIONS
FLJ4S	3 ¾" × 3 ¾" × 2 ¾"



Junction Box without Hanger Bars

New Construction

CAT NO.	SPECIFICATIONS
FLJ332	3 ¾" × 3 ¾" × 2 ¾"

#### Accessories



Hard Wire Adapter

CAT NO.	SPECIFICATIONS
DC 4 20	Socket Adapter



4" Hard Wire Adapter

CAT NO.	SPECIFICATIONS	
DC 4 2 0 4	Δ"	

#### Other Compatible Junction Boxes



3 ½" & 4" Octagon

Steel Junction Boxes

4" × 4" × 1½" 4" × 4" × 2 ½" 3 ½" × 3 ½" × 1½"



4" Round Surface
Mount Box

4" O.D. x 11/2"



3 ½" Round Old Work (Non-Metallic)

4 ¼" O.D. x 3 ½" I.D. x 2 5/8"



3 ½" & 4" Round New Work (Non-Metallic)

4" O.D. x 2 3/16" 3 1/2" O. D x 2 3/4"

#### Accessories



#### **Emergency Battery Backup**

CAT NO.	SPECIFICATIONS
VEM EDT	2EW/ 120/277V/

# Koto™LED Module Accessories



#### Lens

EP731C 18° Lens EP732C 25° Lens EP733C 38° Lens EP734C 60° Lens



#### Deflectes

EP735C 15° EP736C 25 EP737C 38 EP738C 60









#### **Secondary Optics**

 L45
 Hex Louver

 L46
 Linear Louver

 L47
 Spread Louver

 L49
 Frosted Lens

 L51
 Color Shifter



Snoo

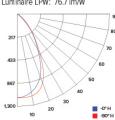
L50W White L50B Black

# Photometric Report

#### Koto™ LED Module

#### PHOTOMETRIC REPORT

Product #: ELK0730 Wattage / Lumens: 10.6W / 813.8 lm Luminaire LPW: 76.7 lm/W



Degress Vertical	0°
0	1186
5	1188
15	1004
25	536
35	254
45	93
55	27
65	12
75	6
85	3

CANDLE POWER SUMMARY

#### **ILLUMINANCE AT A DISTANCE**

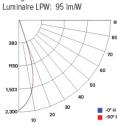
Distance to Target Plane	Center Beam Footcandles	Beam Diameter	
4′	74.1	3.2'	
6′	32.9	4.8'	_
8′	18.5	6.4'	
10′	11 9	8.0′	

#### **ZONAL LUMEN SUMMARY**

Zone	Lumens	%Luminaire
0-30°	580.1	71.3
0-40°	714.6	87.8
0-60°	797.0	98
0-90°	813.5	100

#### PHOTOMETRIC REPORT

Product #: ELK0735 Wattage / Lumens: 10W / 947.4 lm



#### CANDLE POWER SUMMARY

Dogross Vortical

Degress vertical	U
0	2249
5	2075
15	1257
25	388
35	72
45	31
55	21
65	11
75	5
85	0
90	0

#### **ILLUMINANCE AT A DISTANCE**

Distance to Target Plane	Center Beam Footcandles	Beam Diameter
4′	141	2.6′
6′	62.5	3.9'
8′	35.1	5.2'
10'	22.5	6.5'

#### **ZONAL LUMEN SUMMARY**

Zone	Lumens	%Luminaire	
0-30°	812.7	85.8	_
0-40°	876.7	92.6	
0-60°	919.5	97.1	_
0-90°	936.3	98.9	_

#### PHOTOMETRIC REPORT

Product #: ELK0930 Wattage / Lumens: 10W / 972 lm



#### CANDLE POWER SUMMARY

Degress Vertical	0°
0	1455
5	1397
15	1175
25	655
35	306
45	116
55	38
65	16
75	7
85	2
0.0	

#### ILLUMINANCE AT A DISTANCE

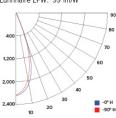
Distance to Target Plane	Center Beam Footcandles	Beam Diameter	
4'	90.9	3.1′	
6′	40.4	4.7'	
8′	22.7	6.3'	
10′	14.5	7.8′	

#### ZONAL LUMEN SUMMARY

Zone	Lumens	%Luminaire	
0-30°	685.9	70.6	
0-40°	846.0	87.1	
0-60°	946.8	97.5	
0-90°	965.8	99.4	

#### PHOTOMETRIC REPORT

Product #: ELK0935 Wattage / Lumens: 10W / 990.8 lm Luminaire LPW: 99 lm/W



#### CANDLE POWER SUMMARY

Degress Vertical	0°
0	2295
5	2215
15	1501
25	569
35	104
45	37
55	25
65	15
75	9
85	6
90	6

#### ILLUMINANCE AT A DISTANCE

Distance to Target Plane	Center Beam Footcandles	Beam Diameter
4'	143	2.6'
6′	63.8	3.9'
8′	35.9	5.2'
10′	23.0	6.4'

#### **ZONAL LUMEN SUMMARY**

Zone	Lumens	%Luminaire
0-30°	826.6	83.5
0-40°	890.6	89.9
0-60°	937.1	94.6
0-90°	962	97.1



# **Dimmer Compatibility Chart**

## Standard Koto™ LED Modules

For ELK07, ELK08CT5, ELK09, ELK10CT5, ELK11 & ELK13 Series

#### For Reference Only

Testing conducted by ELCO Lighting is not a substitute for and does not imply certification by an independent laboratory or any other standards certification. Refer to manufacturer specifications for more detailed information on product certifications and standards. Consult the dimmer manufacturer prior to installation to ensure compatibility.

Manufacturer	Product	Part Number	Dimmed Light Output Range
Leviton	Decora SureSlide® Single Pole with Slide -to-Off	6672	15% - 100%
	Leviton Dimmer	1K35O2	5% - 100%
Lutron	Vive, 120V, 150W LED/CFL, 600W Incandescent/Halogen, FP, Single Pole/Multi-Location Dimmer, Commercial Application	MRF2S-6CL	12% - 91%
	Panel Model, Commercial/Residential Application, FP	GP (Harrier) Card	10% - 94%
	Grafik QS/Mailbox Power Module, 120/220 to 240V AC, LED/Incandescent/Halogen Load Type, Commercial/Residential Indoor Application, FP	LQRJ-WPM-6P	10% - 95%
	Grafik Eye 3000/HomeWorks, 120V, Incandescent/Fluorescent Load Type, Commercial/Residential Application, FP	HWI-WPM-6D-120	10% - 95%
	Panel Dimming Module, 120V, Commercial/Residential Application, FP	HW/LP-RPM-4U-120	10% - 95%
	Panel Adaptive Dimming Module, 120V, Commercial/Residential Application, FP	HW/LP-RPM-4A-120	9% - 95%
	HomeWorks® QS for CFL/LED loads, 120V, RP, Commercial/Residential Application	LQSE-4A1-D/MQSE-4A1-D/ MQSE-3A1/MQSE-2A1-D	8% - 95%
	Energi Savr Node LED+ Phase Adaptive, Commercial Application, Reverse Phase, (Zone 1) (Zones 2-4)	QSN-4A5-S	8% - 95%
	Energi Savr Node LED+ Phase Adaptive, Commercial Application, Foward Phase, (Zone 1) (Zones 2-4)	QSN-4A5-S	10% - 97%
	RadioRA®2, 120V, 50/60-Hz, 150W LED or 600W Incandescent/Halogen, 3-Way & 4-Way, Residential Application	RRD-6CL	10% - 95%
	RadioRA®3, 120V, 250W LED/CFL or 500W Incandescent/Halogen, Single Pole, Multi-Location	RRST-PRO-N	10% - 95%
	HomeWorks® QS, 120V, 60-Hz, 150W LED/CFL or 600W Incandescent/Halogen/MLV, Residential Application	HQRD-6CL(H2) HQRA-6CL(H2)	10% - 95%
	Homeworks QS, Residential Application, Reverse Phase	LQSE-4A-120-D	8% - 89%
	HomeWorks® for LED/Incandescent/Halogen loads, Reverse Phase, (Zone 1) (Zones 2-4)	LQSE-4A5-120-D	8% - 89%
	HomeWorks® for LED/Incandescent/Halogen loads, Foward Phase, (Zone 1) (Zones 2-4)	LQSE-4A5-120-D	10% - 100%
	Ariadni® C·L Single Pole/3-Way, 150W LED/CFL or 600W Incandescent/Halogen	AYCL-153P	10% - 100%
	Skylark Contour® C·L, Single Pole/3-Way, 150W LED/CFL or 600W Incandescent/Halogen	CTCL-153P	10% - 100%
	Skylark® C·L Single Pole/3-Way, 150W LED/CFL or 600W Incandescent/Halogen	SCL-153P	10% - 100%

Integrating our lighting with your Smart Home System is a breeze. Simply check your Smart Home system for compatible smart switches and cross refrence that with our Dimming Compatibility Chart. Once the switches are integrated with your Smart Home system your lights will be ready to go.







INSTEON

**\$LUTRON** 



2042 E. Vernon Ave. Vernon CA 90058 Tel 323.231.2600 Fax 323.231.3200 elcolighting.com

Manufacturer	Product	Part Number	Dimmed Light Output Range
Lutron	Diva® Series 150W Single Pole/3-Way Dimmer	DVCL-153P	10% - 100%
	Skylark Contour® Single Pole/3-Way 1000W Incandescent/Halogen	CT-103P	10% - 100%
	Skylark® Single Pole 300W ELV Preset Dimmer	SELV-300P	5% - 100%
	Skylark® Single Pole 600W Incandescent/Halogen, Slide-to-Off Dimmer	S-600P	5% - 100%
	Diva® 300W Single Pole/3-Way ELV Dimmer	DVELV-303P	10% - 100%
	Diva® 600W Single Pole Incandescent/Halogen Preset Dimmer	DV-600P	5% - 100%
	Ariadni® 600W Single Pole Magnetic Low Voltage Dimmer	AYLV-600P	5% - 100%
	Ariadni® 600W Single Pole/3-Way Incandescent/Halogen Dimmer	AY-603P	5% - 100%
	Maestro® 600W Single Pole/3-Way ELV Dimmer	MAELV-600	5% - 100%
	Maestro® C·L Single Pole/3-Way Dimmer. 150W Max for LED/CFL or 600W Max for Incandescent/Halogen	MACL-153M	10% - 100%
	Caséta® Wireless Dimmer	PD-6WCL	10% - 100%
SnapOne™	Control4® Centralized 8-Channel Adaptive Phase Dimmer, 120/277V AC, 50/60-Hz, 200W LED, 500W Fluorescent/CFL, 1000W Incandescent/Halogen/ELV/MLV*	C4-DIN-8APD	5% - 100%
	Control4® Centralized 8-Channel Forward Phase Dimmer, 100/120V AC, 50/60-Hz, 200W LED, 500W Fluorescent/CFL, 1000W Incandescent/Halogen/MLV*	C4-DIN-8FPD	25% - 100%
	Control4® Wireless Adaptive Phase Dimmer, 120V AC, 50/60-Hz, 120W LED, 300W Fluorescent/CFL, 600W Incandescent/Halogen	C4-APD120	23% - 100%
*MLV each transformer	Control4® Forward Phase Dimmer, 120V AC, 50/60-Hz, 200W LED, 500W Fluorescent/CFL, 1000W Incandescent/Halogen	C4-FPD120	4% - 100%
must be loaded to at least 50% of its maximum load	Control4® Essential Forward Phase Dimmer, 120V AC, 60-Hz, 300W LED, 300W Fluorescent/CFL, 600W Incandescent/Halogen	C4-V-FPD120	1% - 100%

#### \*NOTE: Refer to dimmer manufacturer's documentation for installation instructions and circuit details

Disclaimer: Minimum and maximum loads for LEDs and CFLs are given in number of lamps and may vary depending on the lamp being used. Testing conducted by ELCO Lighting is not a substitute for and does not imply certification by an independent laboratory or any other standards certification. Refer to manufacturer specifications for more detailed information on product certifications and standards.

Integrating our lighting with your Smart Home System is a breeze. Simply check your Smart Home system for compatible smart switches and cross refrence that with our Dimming Compatibility Chart. Once the switches are integrated with your Smart Home system your lights will be ready to go.







INSTEON



