

Project name:	
Fixture type:	
Date:	

# 1" Round Recessed Architectural Oak™ Downlight

Small aperture downlight delivers up to 1000 lumens. More than a traditional 50W MR16 halogen lamp. Style options, beam options and color finish options offer maximum flexibility in design. Drivers and housings are specified separately for maximum flexibility per your project's needs. The patented engine offers auto-release clips that make installation a breeze.



#### **Features**

- IC Airtight for use with Direct Contact to insulation
- Works with compatible ceilings up to 1<sup>1</sup>/<sub>4</sub>"
- Height allows for use in ceilings with under 2" depth.
   Ceiling thickness can be reduced from fixture depth.
- Remodel requires no frame. New construction E1LDWN1 frame available
- 38° Standard beam with optional 28° and 50°
- Wet Location Rated for Indoor and Outdoor Use
- JA8-2022-E, UL Listed, and Energy Star Qualified
- Life Span 50,000 Hours L70

### **Specifications**

Wattage	8W
Lumens	950 lm
Color Temp.	3500K
Lamp Type	LED
Beam Angle	38°
CRI	93+
Wet Location	Listed

### **Technical Details**

**Optics**: PC Lens for even light distribution. Standard 38° lens. Optional 28° (EP713C) and 50° (EP715C) available.

**Construction**: Diecast construction for lasting quality and greater heat dissipation. High-quality powder coat finish prevents rust and paint cracking.

**Installation:** Hole cutout size: 2" (50 mm). Oak™ LED Light engines require driver. Can be utilized in new construction and remodel applications.

**LED Technology:** Extremely accurate color rendering with 93+ CRI. Efficacy of up to 104 lumens per watt. Lumen Maintenance of 50,000 hours L70 based on LM80. Superior Thermal Management by utilizing diecast aluminum body as heat sink.

**Sunset:** Sunset color temperature is our dim-to-warm LED technology that allows the color temperature to become warmer as the product is dimmed. Our SUNSET items start at 2700K and go as low as 1800K when dimmed. For Sunset dim technology be sure to order an item with "Sunset" in the Color Temperature (CCT) attribute

**Electrical:** Requires driver. Driver and housing can be specified with voltage (120V or 120/277V) and dimming (ELV/Triac or 0-10V/Triac/ELV)

Compatible Housings/Delivered Lumens: Architectural Oak™ Light Engines are compatible with 120/277V 0-10V/Triac/ELV or 120V Triac/ELV Architectural Oak™ Housings.

• Delivered Lumens: 2700K: 850 lm, 3000K: 900 lm, 3500K: 950 lm, 4000K: 1000 lm, Sunset: 850 lm

**Dimming:** See Oak™ Housings and drivers for specific dimming information.

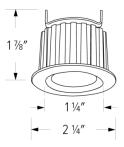
**Listings**: cUL Listed. UL Listed for WET Location. UL Listed for direct contact with insulation. Airtight per ASTM E-283. ENERGY STAR® Qualitified. California Title 24 (JA8-2016-E).

Warranty: ELCO Products are built to last with a 5-year Limited warranty.

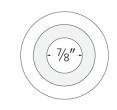
#### **Options**



#### **Dimensions**



#### **Aperture Dimensions**



# Product Number Builder Example: E1AK02F27B

1" Architectural Oak Downlight	Style		Beam Angle		Color Temperature		Finish
E1AK		L					
	<b>02</b> Round	F	38°	2	<b>7</b> 2700K	W	All White
		NF	28°	3	<b>0</b> 3000K	ВВ	All Black
		WF	50°	3	<b>5</b> 3500K	BZ	All Bronze
				4	<b>0</b> 4000K	В	Black with White Trim
				S	<b>D</b> Sunset <sup>1</sup>	Н	Haze with White Trim

 $<sup>^{\</sup>mathrm{1}}$  Sunset, Dim to Warm technology, automatically transitions from 2700K to 1800K when dimmed

# **Compatible** Products



For use with 1" Oak™ Architectural Recessed Downlights

## 1" Oak™ New Construction Housings, Frames & Power Packs



R-60 IC Airtight Housing
- Driver Included New Construction

CAT NO.	SPECIFICATIONS
E1DWN08AJIC	120V, Triac/ELV
E1DWN08AJICDX	120/277V, 0-10V/Triac/ELV



IC Rated Frame
- Driver Included New Construction

CAT NO.	SPECIFICATIONS
E1DWN08IC	120V, Triac/ELV
E1DWN08ICDX	120/277V. 0-10V/Triac/ELV



IC Rated Power Pack
- Fits through 2" hole Remodel

CAT NO.	SPECIFICATIONS
E1LA08RIC	120V, Triac/ELV
E1LA08RICDX	120/277V. 0-10V/Triac/ELV

## **Accessories** for Remodel IC Power Pack



Single Downlight Frames
New Construction

CAT NO.	SPECIFICATIONS
E1LF1	2" Cutout, 4 5/8" Sq. frame

\*Requires Power Pack (not included)



Multiple Downlight Frames
New Construction

CAT NO.	SPECIFICATIONS
E1LF1-M2	2-Set, 8 ¾″ total length of frame
E1LF1-M3	3-Set, 13" total length of frame
E1LF1-M4	4-Set, 17 ½" total length of frame
E1LF1-M5	5-Set, 21 ¾" total length of frame

<sup>\*</sup>Requires Power Pack (not included)

## 1" Oak™ Accessories



Downlight Round Trims

CAT NO.	SPECIFICATIONS
RM1W	All White
RM1B	Black/White Ring
RM1BZ	All Bronze
RM1H	Haze/White Ring
RM1BB	All Black



Downlight Square Trims

CAT NO.	SPECIFICATIONS
RM11W	All White
RM11B	Black/White Ring
RM11BZ	All Bronze
RM11H	Haze/White Ring
RM11BB	All Black





Lens & Optics

CAT NO.	SPECIFICATIONS
EP713C	28° Lens
EP714C	38° Lens
EP715C	50° Lens
L60	Frosted Diffuse
L61	Hex Louver





Fire Rated Products

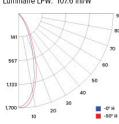
CAT NO.	SPECIFICATIONS	
FIREENCL	Standard - 9" H x 20 3%" L x 14 3%" W	
FIREENCL-S	Shallow - 7 $\frac{1}{4}$ " H x 16" L x 14 $\frac{3}{8}$ " W	
1-Hi	Fire Enclosure for Recessed Fixtures	
FIRECVR	9 ¾" H x 17" O.D. x 13" I.D.	
2-Hr Fire Cover for Recessed Fixtures		

# Photometric Report

## 1" Round Recessed Architectural Oak™ Downlight

#### PHOTOMETRIC REPORT

#### Product #: E1AK02F27 Wattage / Lumens: 7.9W / 850 lm Luminaire LPW: 107.6 lm/W



#### **CANDLE POWER SUMMARY**

Degress Vertical	0°	
0	1673	
5	1579	
15	1102	
25	454	
35	167	
45	41	
55	17	
65	9	
75	6	
85	1	
90	0	

#### **ILLUMINANCE AT A DISTANCE**

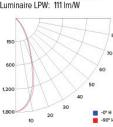
Distance to Target Plane	Center Beam Footcandles	Beam Diameter
4'	105	2.8′
6′	46.5	4.1'
8′	26.1	5.5'
10′	16.7	6.9'

#### **ZONAL LUMEN SUMMARY**

	Zone	Lumens	%Luminaire
	0-30°	671.4	79.3
5 <del>5</del>	0-40°	780.4	92.2
	0-60°	830.6	98.1
	0.90°	9.46.6	100

#### PHOTOMETRIC REPORT

Product #: E1AK02F30 Wattage / Lumens: 8.1W / 900 lm Luminaire LPW: 111 lm/W



#### **CANDLE POWER SUMMARY**

Degress Vertical	0°	
0	1761	
5	1662	
15	1160	
25	478	
35	176	
45	43	
55	18	
65	10	
75	6	
85	1	
90	0	

#### **ILLUMINANCE AT A DISTANCE**

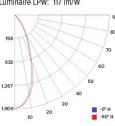
Distance to Target Plane	Center Beam Footcandles	Beam Diameter	
4'	110	2.8′	
6′	48.9	4.1′	
8′	27.5	5.5′	
10′	17.6	6.9'	

#### **ZONAL LUMEN SUMMARY**

Zone	Lumens	%Luminaire
0-30°	706.7	79.3
0-40°	821.4	92.2
0-60°	874.4	98.1
0-90°	8911	100

#### PHOTOMETRIC REPORT

Product #: E1AK02F35 Wattage / Lumens: 8.1W / 950 lm Luminaire LPW: 117 lm/W



### CANDLE POWER SUMMARY

Degress Vertical	0°	
0	1870	
5	1765	
15	1232	
25	508	
35	186	
45	46	
55	19	
65	11	
75	6	
85	1	
90	0	

#### **ILLUMINANCE AT A DISTANCE**

Distance to Target Plane	Center Beam Footcandles	Beam Diameter
4′	117	2.8'
6′	51.9	4.1′
8′	29.2	5.5'
10′	18.7	6.9'

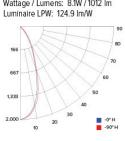
#### **ZONAL LUMEN SUMMARY**

Zone	Lumens	%Luminaire
0-30°	750.2	79.3
0-40°	872.0	92.2
0-60°	928.2	98.1
0-90°	946.0	100

# Photometric Report

## 1" Round Recessed Architectural Oak™ Downlight

# PHOTOMETRIC REPORT Product #: E1AK02F40 Wattage / Lumens: 8.1W / 1012 lm Luminaire LPW: 124.9 lm/W



CANDLE POWER SUMMARY		
Degress Vertical	0°	
0	1978	
5	1867	
15	1303	
25	537	
35	197	
45	48	
55	20	
65	11	
75	7	
85	1	
90	0	

#### **ILLUMINANCE AT A DISTANCE**

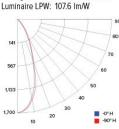
Distance to Target Plane	Center Beam Footcandles	Beam Diameter	
4′	124	2.8′	7
6′	54.9	4.1′	
8'	30.9	5.5'	
10′	19.8	6.9'	

#### **ZONAL LUMEN SUMMARY**

Zone	Lumens	%Luminaire
0-30°	793.7	79.3
0-40°	922.5	92.2
0-60°	982.0	98.1
0-90°	1,000.8	100

#### PHOTOMETRIC REPORT

Product #: E1AK02FSD Wattage / Lumens: 7.9W / 850 lm Luminaire LPW: 107.6 lm/W



#### **CANDLE POWER SUMMARY**

Degress Vertical	0°	
0	1667	
5	1573	
15	1098	
25	453	
35	166	
45	41	
55	17	
65	9	
75	6	
85	1	
90	0	Ī

#### **ILLUMINANCE AT A DISTANCE**

Distance to Target Plane	Center Beam Footcandles	Beam Diameter	
4'	104	2.8′	
6′	46.3	4.1′	
8′	26.0	5.5'	
10'	16.7	6.9'	

#### ZONAL LUMEN SUMMARY

Zone	Lumens	%Luminaire	
0-30°	668.6	79.3	
0-40°	777.2	92.2	
0-60°	827.3	98.1	
0-90°	843.2	100	