

Project name:

Fixture type:

Date:

4" Shower Trim with Frosted Pinhole Glass



Features

- Shower Trim with Frosted Pinhole Glass.
- Lamp: 32W MAX CFL (PL-T) or 30W MAX R20.
- O.D.: 4 3/4"


Technical Details

Construction: Meticulously manufactured trim with a powder coated or anodized finish.

Installation: Clips securely mount trim into the housing and keeps ring flush with ceiling.

Compatible Housing: Compatible with 4"Line Voltage IC and Non-IC versions.

Lamp: Compatible with Medium base (E26) PAR type.



Product Number Builder Example: EL915B

4" Shower Trim	Finish		
EL915			
	B All Black		
	BZ All Bronze		
	SH White Lexan		
	N Nickel		
	W All White		

Compatible Products

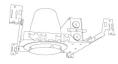
For use with 4" Trims for PAR Lamps



4" Line Voltage ICA Housings



4" Airtight IC Housing Double Wall Construction

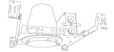


4" Airtight Housing New Construction



4" Airtight IC Housing New Construction

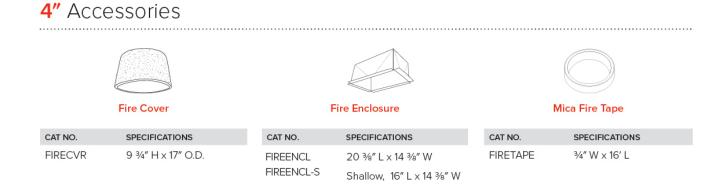
CAT NO.	SPECIFICATIONS	CAT NO.	SPECIFICATIONS	CAT NO.	SPECIFICATIONS
EL99ICA	Lamp: 50W MAX.	EL99A	Lamp: 50W MAX.	EL99LDICA	Lamp: LED 12W MAX.



4" Airtight IC Housing with GU24 Base Socket
New Construction

4" Airtight IC 2-Hour Fire Rated Housing New Construction

CAT NO.	SPECIFICATIONS	CAT NO.	SPECIFICATIONS
EL99ICA-G24	Lamp: 18W MAX.	EL99FICA	Lamp: 35W MAX.



2042 E. Vernon Ave., Vernon, CA 90058 • Tel (323) 231-2600 Fax (323) 231-3200 • elcolighting.com © ELCO Lighting 2024. All rights reserved • Rev. 31 Mar 2023 • ELCO Lighting reserves the right to make specification and design changes without notice.